Survey Response Counts

Section: Purpose and Direction

			Strongl	y Agree	Agree		Neutral		Тс	otal
Question / Institution			#	%	#	%	#	%	#	%
1. Our school's purpose	West Jasper Elementary	Average Score	22	91.67%	2	8.33%	0	0%	24	100%
statement is clearly focused on student	School	4.92	22	91.67%	2	8.33%	0	0%	24	100%
success.	То	tal	22	91.67%	2	8.33%	0	0%	24	100%
2. Our school's purpose	West Jasper Elementary	Average Score	18	75%	6	25%	0	0%	24	100%
statement is formally reviewed and revised	School	4.75	18	75%	6	25%	0	0%	24	100%
with involvement from stakeholders.	То	tal	18	75%	6	25%	0	0%	24	100%
3. Our school's purpose	West Jasper Elementary	Average Score	21	87.5%	2	8.33%	1	4.17%	24	100%
totomout in boost on	School	4.83	21	87.5%	2	8.33%	1	4.17%	24	100%
	Total		21	87.5%	2	8.33%	1	4.17%	24	100%
4. Our school's purpose	West Jasper Elementary	Average Score	18	75%	6	25%	0	0%	24	100%
statement is supported by the policies and	School	4.75	18	75%	6	25%	0	0%	24	100%
practices adopted by the school board or governing body.	То	tal	18	75%	6	25%	0	0%	24	100%
5. Our school has a	West Jasper Elementary	Average Score	21	87.5%	3	12.5%	0	0%	24	100%
continuous improvement process based on data,	School	4.88	21	87.5%	3	12.5%	0	0%	24	100%
goals, actions, and measures for growth.	То	tal	21	87.5%	3	12.5%	0	0%	24	100%
	Total		100	83.33%	19	15.83%	1	0.83%	120	100%

Section: Governance and Leadership

Oursetien / Institution			Strong	y Agree	Agree		Neutral		Тс	otal
Question / Institution			#	%	#	%	#	%	#	%
6. Our school's	West Jasper Elementary	Average Score	18	75%	5	20.83%	1	4.17%	24	100%
governing body or school board complies	School	4.71	18	75%	5	20.83%	1	4.17%	24	100%
with all policies, procedures, laws, and regulations.	Тс	otal	18	75%	5	20.83%	1	4.17%	24	100%
7. Our school's	West Jasper Elementary	Average Score	15	62.5%	7	29.17%	2	8.33%	24	100%
governing body or school board maintains	School	4.54	15	62.5%	7	29.17%	2	8.33%	24	100%
a distinction between its roles and responsibilities and those of school leadership.	Tc	tal	15	62.5%	7	29.17%	2	8.33%	24	100%
8. Our school's leaders	West Jasper Elementary	Average Score	18	75%	6	25%	0	0%	24	100%
support an innovative and collaborative	School	4.75	18	75%	6	25%	0	0%	24	100%
ulture.	Тс	otal	18	75%	6	25%	0	0%	24	100%
9. Our school's leaders	West Jasper Elementary	Average Score	21	87.5%	3	12.5%	0	0%	24	100%
expect staff members to hold all students to high	School	4.88	21	87.5%	3	12.5%	0	0%	24	100%
academic standards.	Total		21	87.5%	3	12.5%	0	0%	24	100%
10. Our school's leaders	West Jasper Elementary	Average Score	19	79.17%	5	20.83%	0	0%	24	100%
hold themselves accountable for student	School	4.79	19	79.17%	5	20.83%	0	0%	24	100%
learning.	Тс	otal	19	79.17%	5	20.83%	0	0%	24	100%
11. Our school's leaders	West Jasper Elementary	Average Score	20	83.33%	4	16.67%	0	0%	24	100%
hold all staff members accountable for student	School	4.83	20	83.33%	4	16.67%	0	0%	24	100%
learning.	Тс	otal	20	83.33%	4	16.67%	0	0%	24	100%
12. Our school's leaders regularly evaluate staff	West Jasper Elementary	Average Score	18	75%	6	25%	0	0%	24	100%
members on criteria	School	4.75	18	75%	6	25%	0	0%	24	100%
designed to improve eaching and learning.	Тс	otal	18	75%	6	25%	0	0%	24	100%
13. Our school's leaders	West Jasper Elementary	Average Score	17	70.83%	7	29.17%	0	0%	24	100%
ensure all staff members use supervisory	School	4.71	17	70.83%	7	29.17%	0	0%	24	100%
se supervisory eedback to improve tudent learning.	Total		17	70.83%	7	29.17%	0	0%	24	100%

			Strong	y Agree	Agree		Neutral	leutral		otal
Question / Institution			#	%	#	%	#	%	#	%
14. Our school's leaders	West Jasper Elementary	Average Score	18	75%	6	25%	0	0%	24	100%
engage effectively with all stakeholders about			18	75%	6	25%	0	0%	24	100%
the school's purpose and direction.	Τα	otal	18	75%	6	25%	0	0%	24	100%
15. Our school's leaders	West Jasper Elementary	Average Score	18	75%	6	25%	0	0%	24	100%
provide opportunities for stakeholders to be	ovide opportunities for School		18	75%	6	25%	0	0%	24	100%
avolved in the school. Total		otal	18	75%	6	25%	0	0%	24	100%
	Total		182	75.83%	55	22.92%	3	1.25%	240	100%

Section: Teaching and Assessing for Learning

			Strongl	y Agree	Agree		Neutral		Not App	licable	То	otal
Question / Institution			#	%	#	%	#	%	#	%	#	%
16. All teachers in our	West Jasper Elementary	Average Score	15	65.22%	6	26.09%	1	4.35%	1	4.35%	23	100%
school monitor and adjust curriculum,	School	4.43	15	65.22%	6	26.09%	1	4.35%	1	4.35%	23	100%
instruction, and assessment based on data from student assessments and examination of professional practice.	Issessment based on lata from student Issessments and Examination of professional practice.	tal	15	65.22%	6	26.09%	1	4.35%	1	4.35%	23	100%
17. All teachers in our	West Jasper Elementary	Average Score	16	69.57%	6	26.09%	0	0%	1	4.35%	23	100%
school personalize instructional strategies	School	4.52	16	69.57%	6	26.09%	0	0%	1	4.35%	23	100%
and interventions to address individual learning needs of students.	Тс	tal	16	69.57%	6	26.09%	0	0%	1	4.35%	23	100%
18. All teachers in our	West Jasper Elementary	Average Score	14	60.87%	8	34.78%	0	0%	1	4.35%	23	100%
school regularly use instructional strategies	School	4.43	14	60.87%	8	34.78%	0	0%	1	4.35%	23	100%
that require student collaboration, self- reflection, and development of critical thinking skills.	hat require student collaboration, self- eflection, and Tota development of critical		14	60.87%	8	34.78%	0	0%	1	4.35%	23	100%

			Strongl	y Agree	Agree		Neutral		Not App	olicable	Тс	otal
Question / Institution			#	%	#	%	#	%	#	%	#	%
19. All teachers in our	West Jasper Elementary	Average Score	18	78.26%	5	21.74%	0	0%	0	0%	23	100%
school use a variety of technologies as	School	4.78	18	78.26%	5	21.74%	0	0%	0	0%	23	100%
instructional resources.	Тс	tal	18	78.26%	5	21.74%	0	0%	0	0%	23	100%
20. All teachers in our	West Jasper Elementary	Average Score	14	60.87%	8	34.78%	0	0%	1	4.35%	23	100%
school use a process to inform students of their	School	4.43	14	60.87%	8	34.78%	0	0%	1	4.35%	23	100%
learning expectations and standards of performance.	Тс	tal	14	60.87%	8	34.78%	0	0%	1	4.35%	23	100%
21. All teachers in our	West Jasper Elementary	Average Score	13	56.52%	9	39.13%	0	0%	1	4.35%	23	100%
school provide students with specific and timely	School	4.39	13	56.52%	9	39.13%	0	0%	1	4.35%	23	100%
eedback about their earning.	Tc	ital	13	56.52%	9	39.13%	0	0%	1	4.35%	23	100%
22. All teachers in our	West Jasper Elementary	Average Score	15	65.22%	7	30.43%	0	0%	1	4.35%	23	100%
school use multiple types of assessments to	School	4.48	15	65.22%	7	30.43%	0	0%	1	4.35%	23	100%
chool use multiple	Тс	tal	15	65.22%	7	30.43%	0	0%	1	4.35%	23	100%
23. All teachers in our	West Jasper Elementary	Average Score	12	52.17%	10	43.48%	0	0%	1	4.35%	23	100%
school use consistent common grading and	School	4.35	12	52.17%	10	43.48%	0	0%	1	4.35%	23	100%
reporting policies across grade levels and courses based on clearly defined criteria.	Тс	tal	12	52.17%	10	43.48%	0	0%	1	4.35%	23	100%
24. All teachers in our	West Jasper Elementary	Average Score	14	60.87%	9	39.13%	0	0%	0	0%	23	100%
school participate in collaborative learning	School	4.61	14	60.87%	9	39.13%	0	0%	0	0%	23	100%
chool participate in ollaborative learning ommunities that meet oth informally and ormally across grade evels and content areas.	Тс	ital	14	60.87%	9	39.13%	0	0%	0	0%	23	100%

			Strong	y Agree	Agree		Neutral		Not App	olicable	Тс	otal
Question / Institution			#	%	#	%	#	%	#	%	#	%
25. All teachers in our	West Jasper Elementary	Average Score	13	56.52%	10	43.48%	0	0%	0	0%	23	100%
school have been trained to implement a	School	4.57	13	56.52%	10	43.48%	0	0%	0	0%	23	100%
formal process that promotes discussion about student learning (e.g., action research, examination of student work, reflection, study teams, and peer coaching).	Tc	Total		56.52%	10	43.48%	0	0%	0	0%	23	100%
26. In our school,	West Jasper Elementary	Average Score	12	52.17%	11	47.83%	0	0%	0	0%	23	100%
challenging curriculum and learning	School	4.52	12	52.17%	11	47.83%	0	0%	0	0%	23	100%
xperiences provide quity for all students in he development of earning, thinking, and fe skills.	Total		12	52.17%	11	47.83%	0	0%	0	0%	23	100%
27. In our school, related	West Jasper Elementary A School	Average Score	14	60.87%	9	39.13%	0	0%	0	0%	23	100%
learning support services are provided for		4.61	14	60.87%	9	39.13%	0	0%	0	0%	23	100%
all students based on their needs.	Тс	tal	14	60.87%	9	39.13%	0	0%	0	0%	23	100%
28. In our school, a	West Jasper Elementary	Average Score	13	56.52%	7	30.43%	0	0%	3	13.04%	23	100%
formal structure exists so that each student is	School	4.04	13	56.52%	7	30.43%	0	0%	3	13.04%	23	100%
well known by at least one adult advocate in the school who supports that student's educational experience.	Тс	tal	13	56.52%	7	30.43%	0	0%	3	13.04%	23	100%
29. In our school, all	West Jasper Elementary	Average Score	15	65.22%	7	30.43%	0	0%	1	4.35%	23	100%
staff members use student data to address	School	4.48	15	65.22%	7	30.43%	0	0%	1	4.35%	23	100%
tudent data to address he unique learning heeds of all students.	Тс	tal	15	65.22%	7	30.43%	0	0%	1	4.35%	23	100%
30. In our school, staff	West Jasper Elementary	Average Score	10	43.48%	11	47.83%	1	4.35%	1	4.35%	23	100%
members provide peer	School	4.22	10	43.48%	11	47.83%	1	4.35%	1	4.35%	23	100%
coaching to teachers.	Тс	tal	10	43.48%	11	47.83%	1	4.35%	1	4.35%	23	100%

• • • • • •			Strongl	y Agree	Agree		Neutral		Not App	licable	Тс	otal
Question / Institution			#	%	#	%	#	%	#	%	#	%
31. In our school, a	West Jasper Elementary	Average Score	10	43.48%	11	47.83%	2	8.7%	0	0%	23	100%
formal process is in place to support new	School	4.35	10	43.48%	11	47.83%	2	8.7%	0	0%	23	100%
staff members in their professional practice.	То	tal	10	43.48%	11	47.83%	2	8.7%	0	0%	23	100%
32. In our school, all	West Jasper Elementary	Average Score	16	69.57%	7	30.43%	0	0%	0	0%	23	100%
staff members participate in continuous	School	4.7	16	69.57%	7	30.43%	0	0%	0	0%	23	100%
professional learning based on identified needs of the school.	То	tal	16	69.57%	7	30.43%	0	0%	0	0%	23	100%
· · · · · · · · · · · · · · · · · · ·	West Jasper Elementary	Average Score	15	65.22%	7	30.43%	1	4.35%	0	0%	23	100%
professional learning program is designed to	School	4.61	15	65.22%	7	30.43%	1	4.35%	0	0%	23	100%
build capacity among all professional and support staff members.	То	tal	15	65.22%	7	30.43%	1	4.35%	0 0% 23 0 0% 23 0 0% 23 0 0% 23 0 0% 23 0 0% 23 0 0% 23 0 0% 23 0 0% 23 0 0% 23 0 0% 23 0 0% 23	100%		
34. In our school, all	West Jasper Elementary	Average Score	15	65.22%	8	34.78%	0	0%	0	0%	23	100%
school personnel regularly engage	School	4.65	15	65.22%	8	34.78%	0	0%	0	0%	23	100%
families in their children's learning progress.	То	tal	15	65.22%	8	34.78%	0	0%	0	0%	23	100%
35. In our school, all	West Jasper Elementary	Average Score	15	65.22%	7	30.43%	1	4.35%	0	0%	23	100%
(all all all and and	School	4.61	15	65.22%	7	30.43%	1	4.35%	0	0%	23	100%
processes, and procedures related to grading and reporting.	То	tal	15	65.22%	7	30.43%	1	4.35%	0	0%	23	100%
	Total			60.65%	163	35.43%	6	1.3%	12	2.61%	460	100%

Section: Resources and Support Systems

	uestion / Institution			y Agree	Agree		Neutral		То	tal
Question / Institution			#	%	#	%	#	%	#	%
36. Our school provides	Average Score	17	77.27%	5	22.73%	0	0%	22	100%	
qualified staff members to support student	36. Our school provides qualified staff members to support student		17	77.27%	5	22.73%	0	0%	22	100%
learning.	То	otal	17	77.27%	5	22.73%	0	0%	22	100%

			Strong	ly Agree	Agree		Neutral		Тс	otal
Question / Institution			#	%	#	%	#	%	#	%
37. Our school provides	West Jasper Elementary	Average Score	18	81.82%	3	13.64%	1	4.55%	22	100%
instructional time and resources to support our	School	4.77	18	81.82%	3	13.64%	1	4.55%	22	100%
school's goals and priorities.	То	otal	18	81.82%	3	13.64%	1	4.55%	22	100%
38. Our school provides	West Jasper Elementary	Average Score	18	81.82%	4	18.18%	0	0%	22	100%
sufficient material resources to meet	School	4.82	18	81.82%	4	18.18%	0	0%	22	100%
student needs.	То	otal	18	81.82%	4	18.18%	0	0%	22	100%
39. Our school provides	West Jasper Elementary	Average Score	16	72.73%	6	27.27%	0	0%	22	100%
protected instructional	School	4.73	16	72.73%	6	27.27%	0	0%	22	100%
time.	То	otal	16	72.73%	6	27.27%	0	0%	22	100%
40. Our school provides	West Jasper Elementary	Average Score	17	77.27%	5	22.73%	0	0%	22	100%
a variety of information resources to support	School	4.77	17	77.27%	5	22.73%	0	0%	22	100%
esources to support	Το	otal	17	77.27%	5	22.73%	0	0%	22	100%
41. Our school provides	West Jasper Elementary	Average Score	17	77.27%	4	18.18%	1	4.55%	22	100%
a plan for the acquisition and support of	School	4.73	17	77.27%	4	18.18%	1	4.55%	22	100%
technology to support student learning.	То	otal	17	77.27%	4	18.18%	1	4.55%	22	100%
42. Our school provides	West Jasper Elementary	Average Score	16	72.73%	6	27.27%	0	0%	22	100%
a plan for the acquisition and support of	School	4.73	16	72.73%	6	27.27%	0	0%	22	100%
technology to support the school's operational needs.	То	tal	16	72.73%	6	27.27%	0	0%	22	100%
43. Our school provides	West Jasper Elementary	Average Score	15	68.18%	7	31.82%	0	0%	22	100%
high quality student	School	4.68	15	68.18%	7	31.82%	0	0%	22	100%
support services (e.g., counseling, referrals, educational, and career planning).	Τo	otal	15	68.18%	7	31.82%	0	0%	22	100%
44. Our school provides	West Jasper Elementary	Average Score	16	72.73%	6	27.27%	0	0%	22	100%
opportunities for students to participate in	School	4.73	16	72.73%	6	27.27%	0	0%	22	100%
activities that interest them.	Total		16	72.73%	6	27.27%	0	0%	22	100%

			Strongly	y Agree	Agree		Neutral		То	otal
Question / Institution			#	%	#	%	#	%	#	%
45. Our school maintains	Cabaal			77.27%	5	22.73%	0	0%	22	100%
facilities that support	lities that support School 4.77			77.27%	5	22.73%	0	0%	22	100%
student learning.	Тс	otal	17	77.27%	5	22.73%	0	0%	22	100%
46. Our school maintains	West Jasper Elementary	Average Score	19	86.36%	3	13.64%	0	0%	22	100%
facilities that contribute	School	4.86	19	86.36%	3	13.64%	0	0%	22	100%
to a safe environment.	a safe environment. Total		19	86.36%	3	13.64%	0	0%	22	100%
	Total			76.86%	54	22.31%	2	0.83%	242	100%

Section: Using Results for Continuous Improvement

			Strong	y Agree	Agree		Not App	licable	То	otal
Question / Institution			#	%	#	%	#	%	#	%
47. Our school uses	West Jasper Elementary	Average Score	17	77.27%	4	18.18%	1	4.55%	22	100%
multiple assessment measures to determine	School	4.59	17	77.27%	4	18.18%	1	4.55%	22	100%
student learning and school performance.	Тс	tal	17	77.27%	4	18.18%	1	4.55%	22	100%
48. Our school employs	West Jasper Elementary	Average Score	18	81.82%	3	13.64%	1	4.55%	22	100%
consistent assessment measures across	School	4.64	18	81.82%	3	13.64%	1	4.55%	22	100%
lassrooms and ourses.	Total		18	81.82%	3	13.64%	1	4.55%	22	100%
49. Our school has a	West Jasper Elementary	Average Score	18	81.82%	3	13.64%	1	4.55%	22	100%
systematic process for collecting, analyzing,	School	4.64	18	81.82%	3	13.64%	1	4.55%	22	100%
and using data.	Тс	tal	18	81.82%	3	13.64%	1	4.55%	22	100%
50. Our school ensures	West Jasper Elementary	Average Score	17	77.27%	5	22.73%	0	0%	22	100%
all staff members are trained in the evaluation,	School	4.77	17	77.27%	5	22.73%	0	0%	22	100%
interpretation, and use of data.	Тс	tal	17	77.27%	5	22.73%	0	0%	22	100%
	West Jasper Elementary	Average Score	18	81.82%	3	13.64%	1	4.55%	22	100%
	School	4.64	18	81.82%	3	13.64%	1	4.55%	22	100%
at the next level.	Тс	tal	18	81.82%	3	13.64%	1	4.55%	22	100%

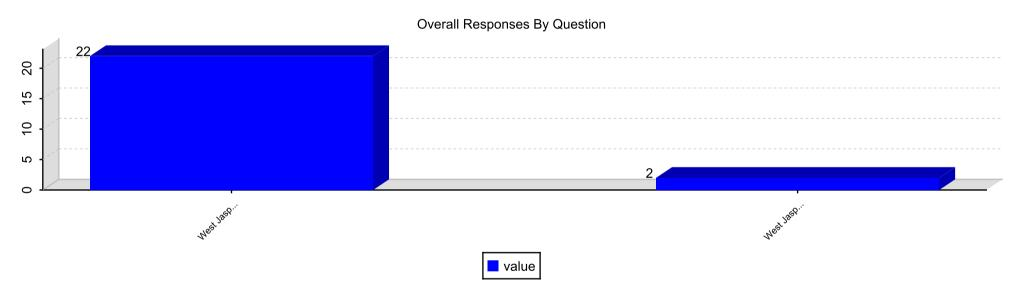
			Strongl	y Agree	Agree		Not Applicable		То	otal
Question / Institution			#	%	#	%	#	%	#	%
52. Our school leaders	Cabaal		18	81.82%	3	13.64%	1	4.55%	22	100%
monitor data related to	nitor data related to dent achievement		18	81.82%	3	13.64%	1	4.55%	22	100%
student achievement.	Тс	Total		81.82%	3	13.64%	1	4.55%	22	100%
53. Our school leaders	West Jasper Elementary	Average Score	18	81.82%	3	13.64%	1	4.55%	22	100%
monitor data related to school continuous	School	4.64	18	81.82%	3	13.64%	1	4.55%	22	100%
improvement goals.			18	81.82%	3	13.64%	1	4.55%	22	100%
	Total			80.52%	24	15.58%	6	3.9%	154	100%

Responses By Section and Question

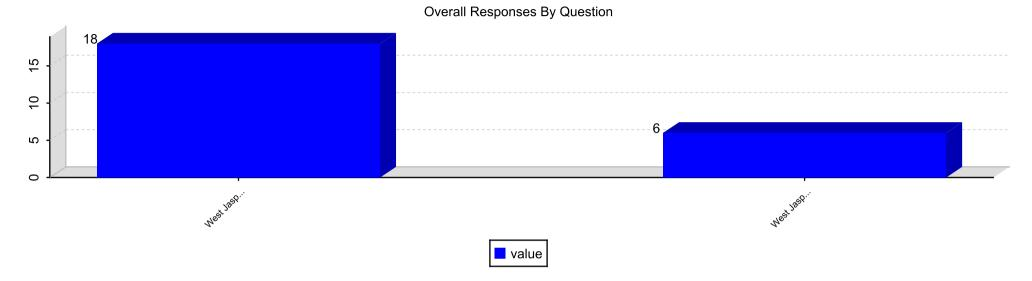
Section: Purpose and Direction

Responses By Question

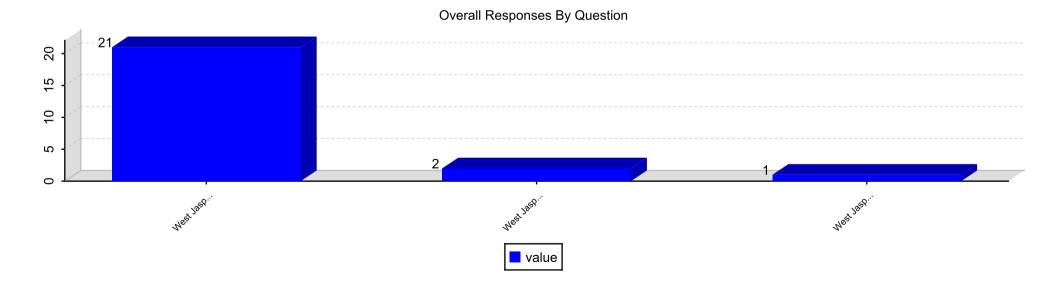
Question 1. Our school's purpose statement is clearly focused on student success.



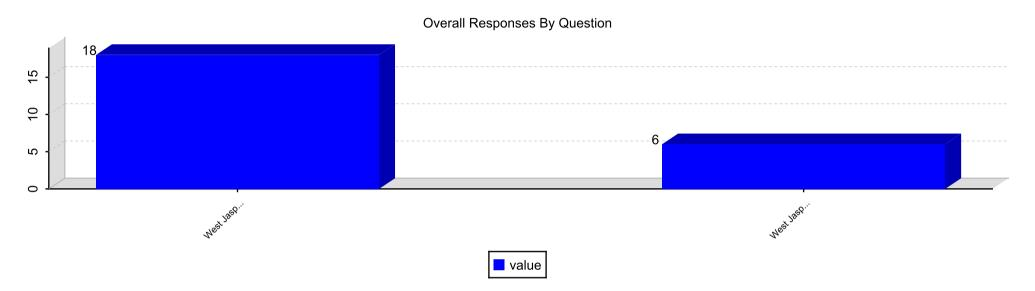
Question 2. Our school's purpose statement is formally reviewed and revised with involvement from stakeholders.



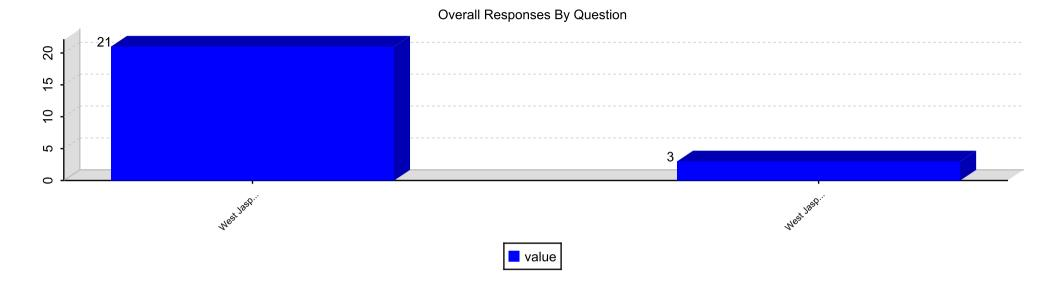
Question 3. Our school's purpose statement is based on shared values and beliefs that guide decision-making.



Question 4. Our school's purpose statement is supported by the policies and practices adopted by the school board or governing body.



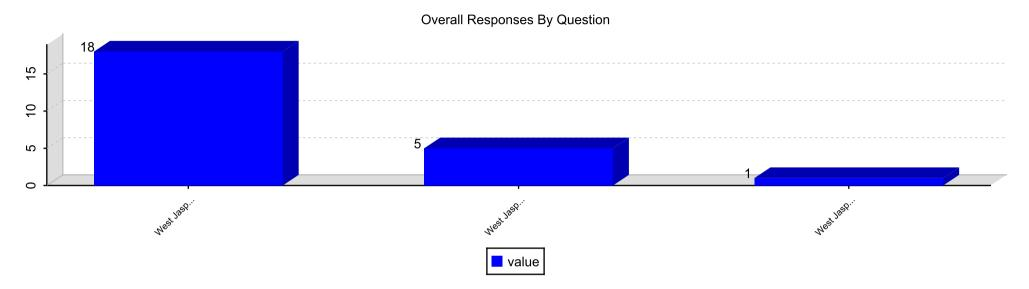
Question 5. Our school has a continuous improvement process based on data, goals, actions, and measures for growth.



Section: Governance and Leadership

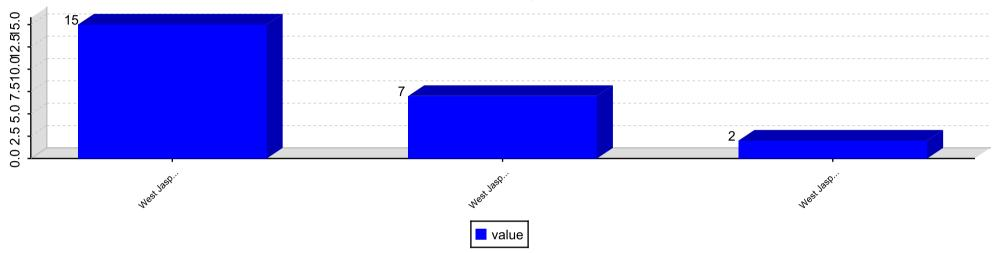
Responses By Question

Question 6. Our school's governing body or school board complies with all policies, procedures, laws, and regulations.

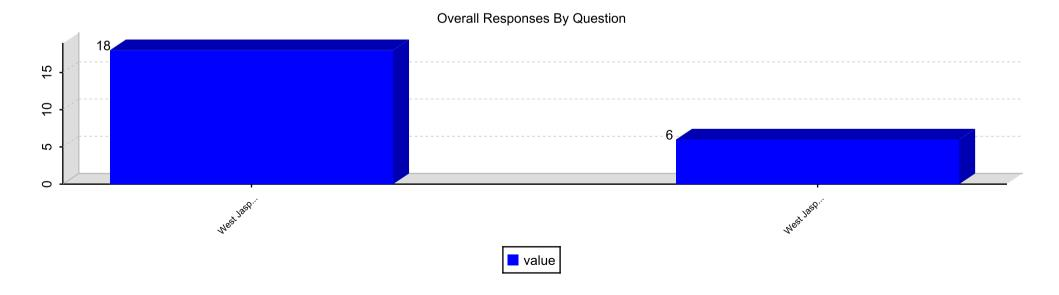


Question 7. Our school's governing body or school board maintains a distinction between its roles and responsibilities and those of school leadership.

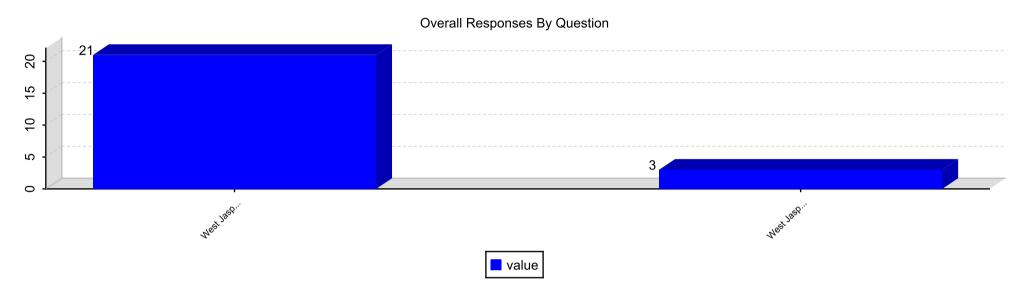
Overall Responses By Question



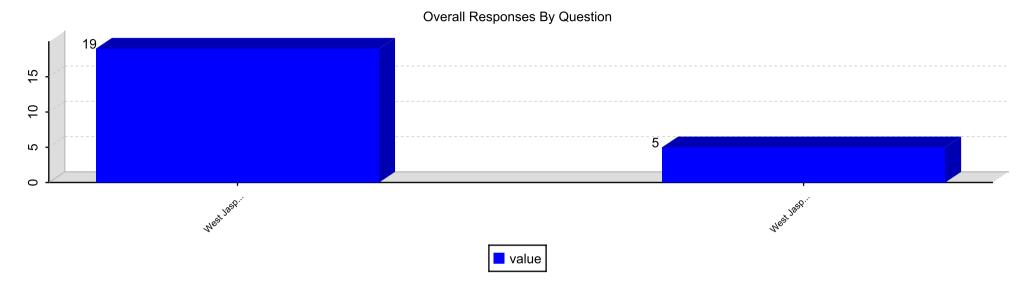
Question 8. Our school's leaders support an innovative and collaborative culture.



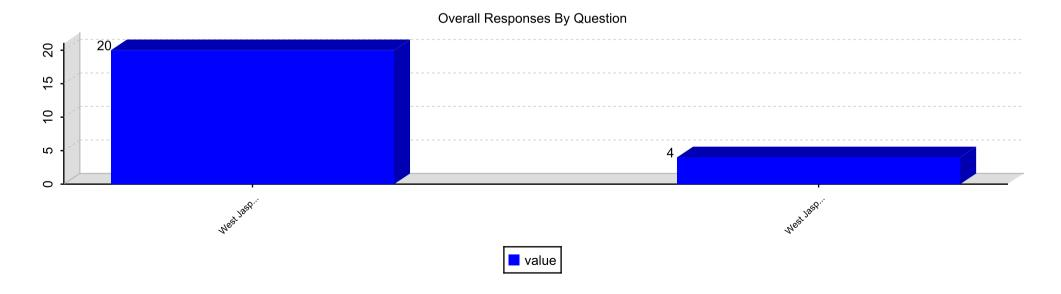
Question 9. Our school's leaders expect staff members to hold all students to high academic standards.



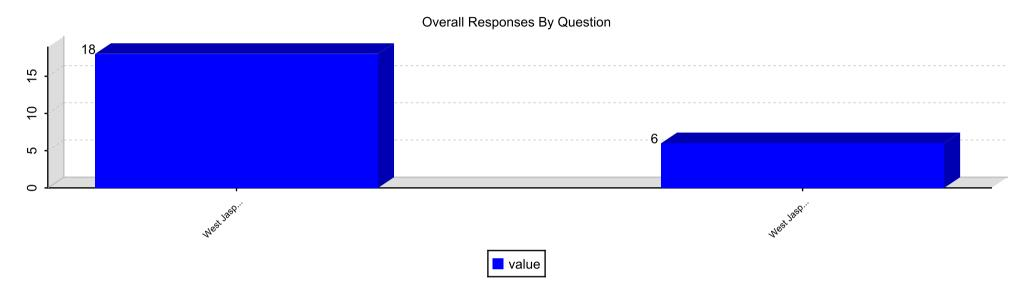
Question 10. Our school's leaders hold themselves accountable for student learning.



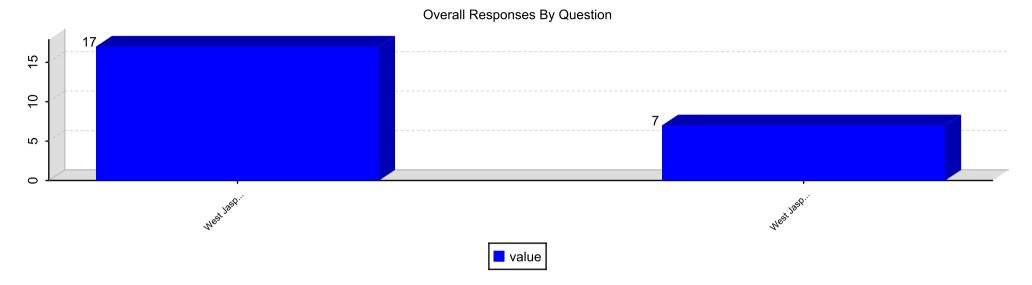
Question 11. Our school's leaders hold all staff members accountable for student learning.



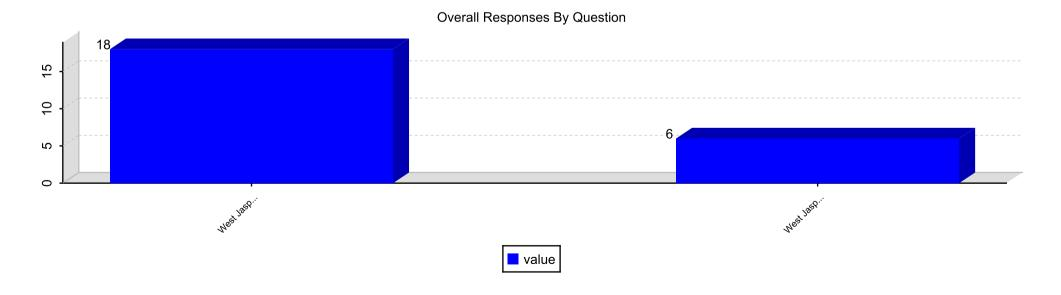
Question 12. Our school's leaders regularly evaluate staff members on criteria designed to improve teaching and learning.



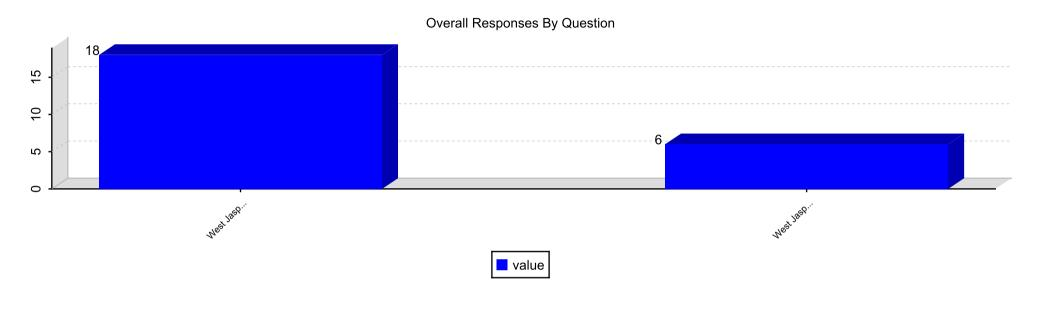
Question 13. Our school's leaders ensure all staff members use supervisory feedback to improve student learning.



Question 14. Our school's leaders engage effectively with all stakeholders about the school's purpose and direction.



Question 15. Our school's leaders provide opportunities for stakeholders to be involved in the school.

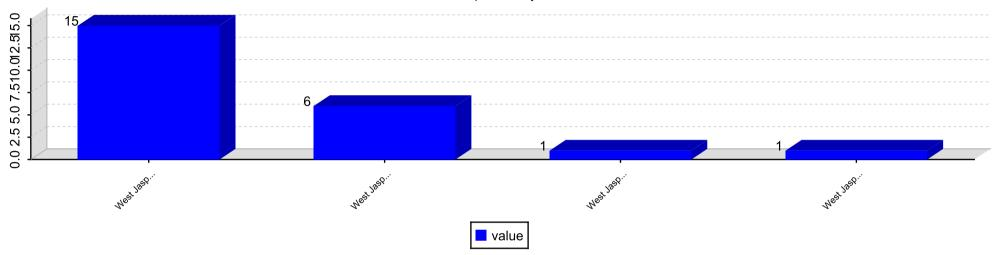


Section: Teaching and Assessing for Learning

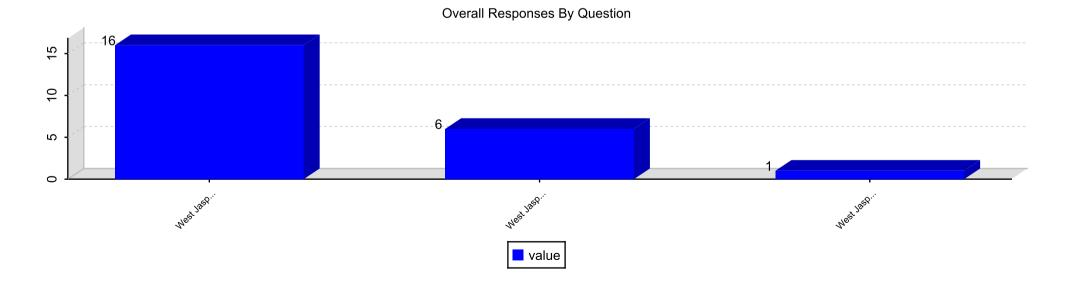
Responses By Question

Question 16. All teachers in our school monitor and adjust curriculum, instruction, and assessment based on data from student assessments and examination of professional practice.

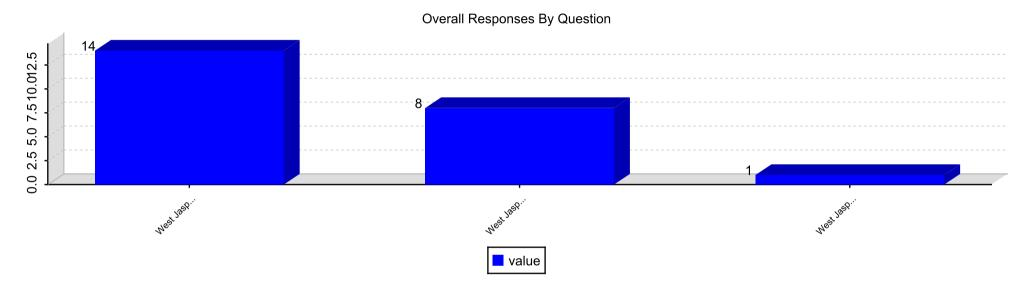
Overall Responses By Question



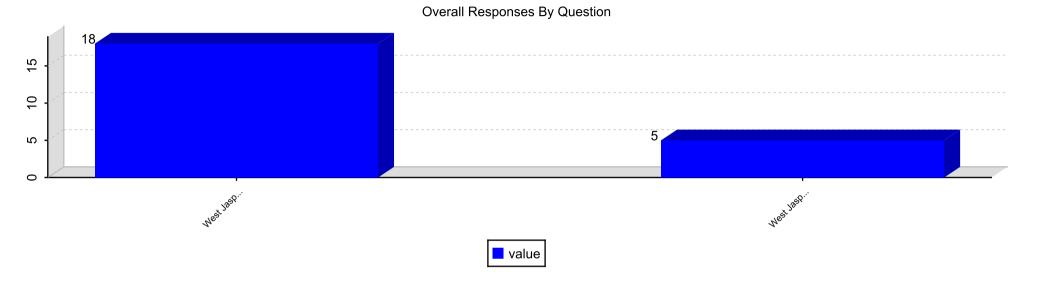
Question 17. All teachers in our school personalize instructional strategies and interventions to address individual learning needs of students.



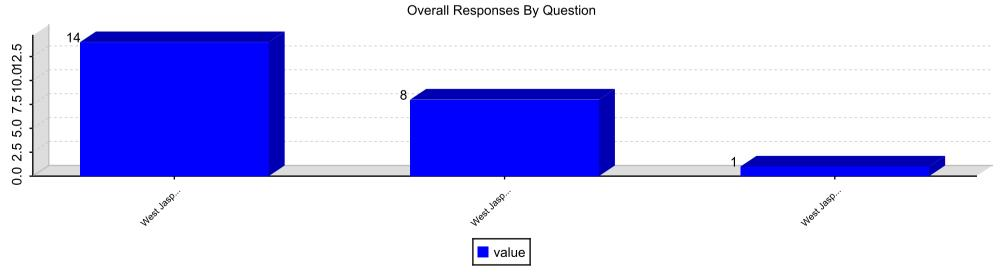
Question 18. All teachers in our school regularly use instructional strategies that require student collaboration, self-reflection, and development of critical thinking skills.



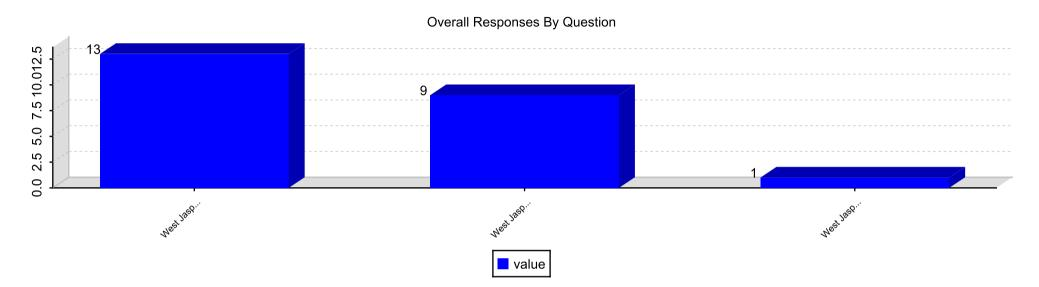
Question 19. All teachers in our school use a variety of technologies as instructional resources.



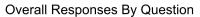
Question 20. All teachers in our school use a process to inform students of their learning expectations and standards of performance.

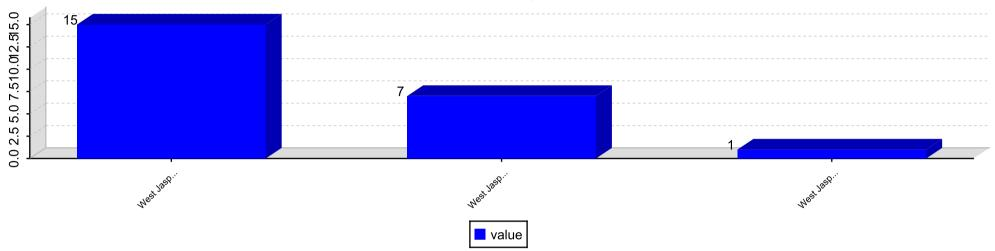


Question 21. All teachers in our school provide students with specific and timely feedback about their learning.

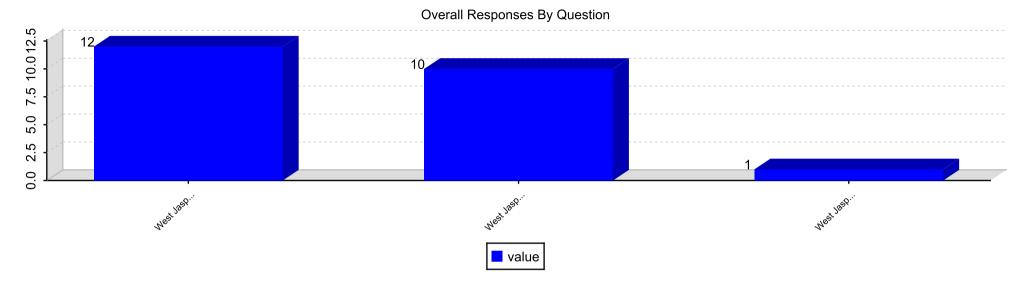


Question 22. All teachers in our school use multiple types of assessments to modify instruction and to revise the curriculum.

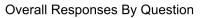


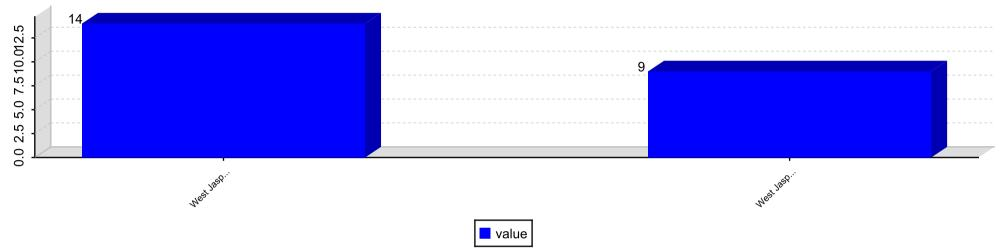


Question 23. All teachers in our school use consistent common grading and reporting policies across grade levels and courses based on clearly defined criteria.

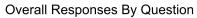


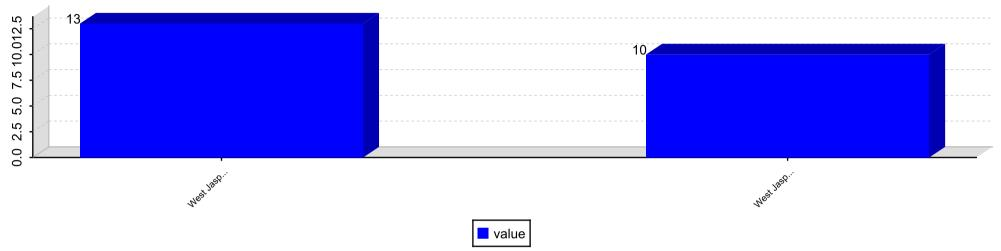
Question 24. All teachers in our school participate in collaborative learning communities that meet both informally and formally across grade levels and content areas.





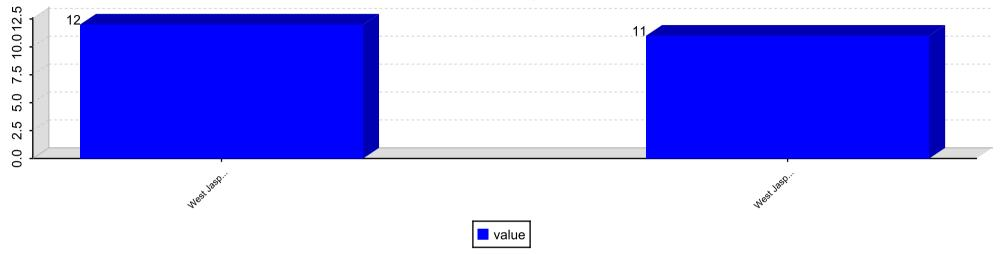
Question 25. All teachers in our school have been trained to implement a formal process that promotes discussion about student learning (e.g., action research, examination of student work, reflection, study teams, and peer coaching).



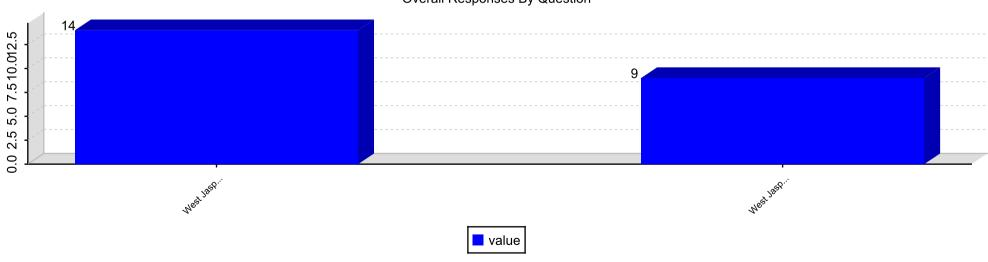


Question 26. In our school, challenging curriculum and learning experiences provide equity for all students in the development of learning, thinking, and life skills.

Overall Responses By Question

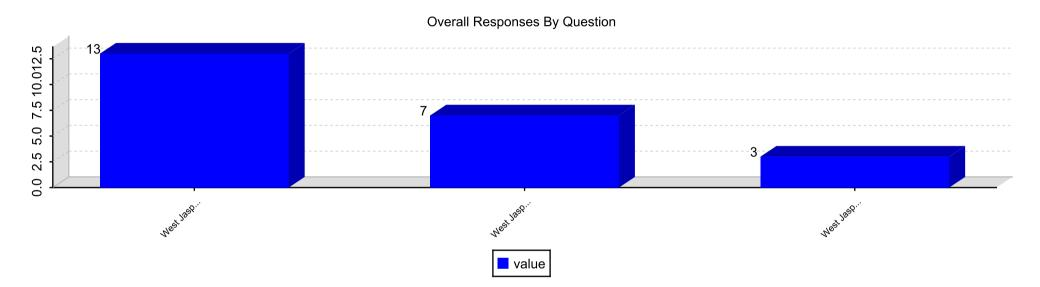


Question 27. In our school, related learning support services are provided for all students based on their needs.



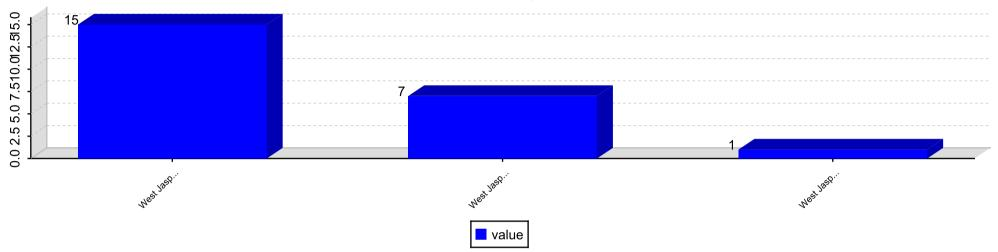
Overall Responses By Question

Question 28. In our school, a formal structure exists so that each student is well known by at least one adult advocate in the school who supports that student's educational experience.

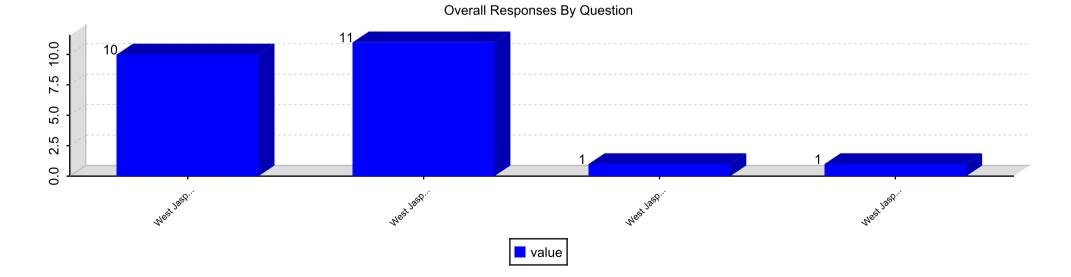


Question 29. In our school, all staff members use student data to address the unique learning needs of all students.

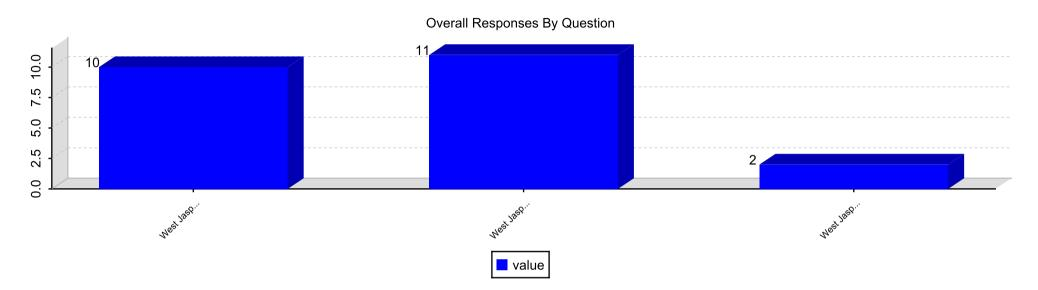
Overall Responses By Question



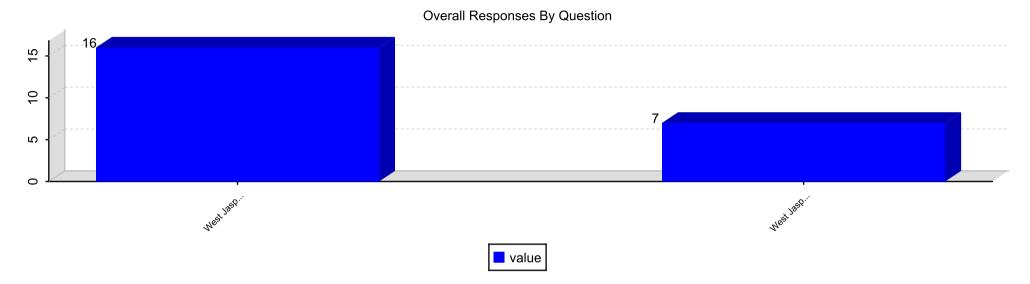
Question 30. In our school, staff members provide peer coaching to teachers.



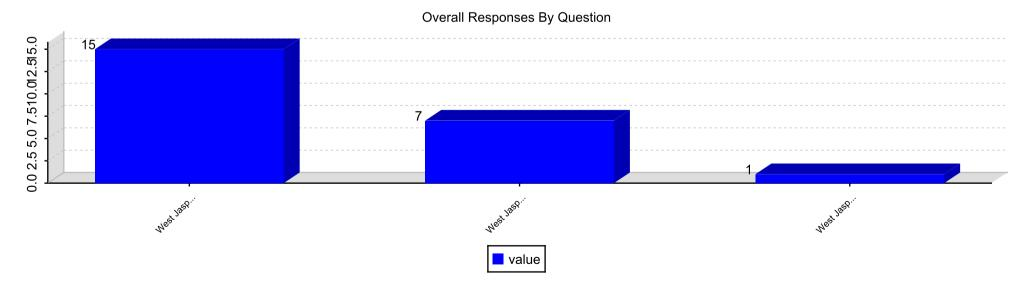
Question 31. In our school, a formal process is in place to support new staff members in their professional practice.



Question 32. In our school, all staff members participate in continuous professional learning based on identified needs of the school.

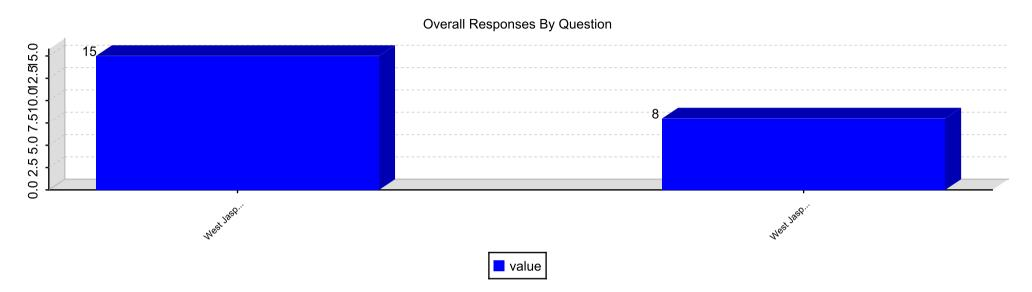


Question 33. In our school, a professional learning program is designed to build capacity among all professional and support staff members.



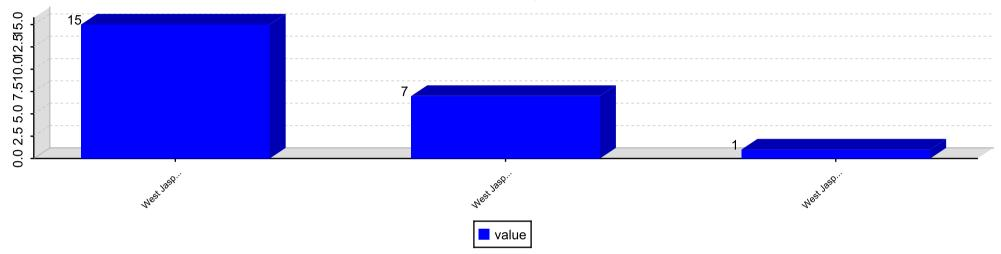
33 of 47

Question 34. In our school, all school personnel regularly engage families in their children's learning progress.



Question 35. In our school, all stakeholders are informed of policies, processes, and procedures related to grading and reporting.

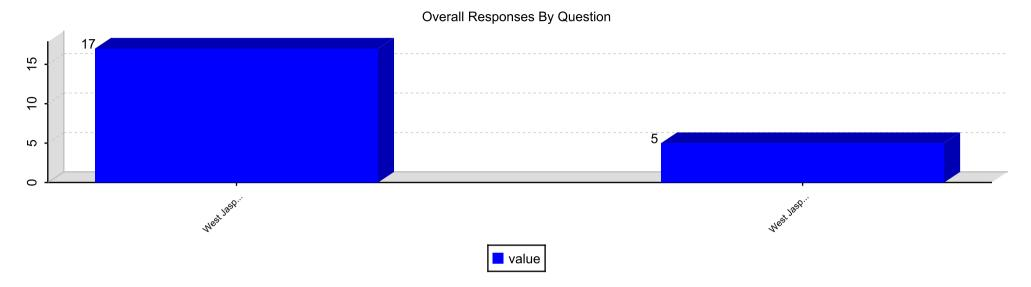
Overall Responses By Question



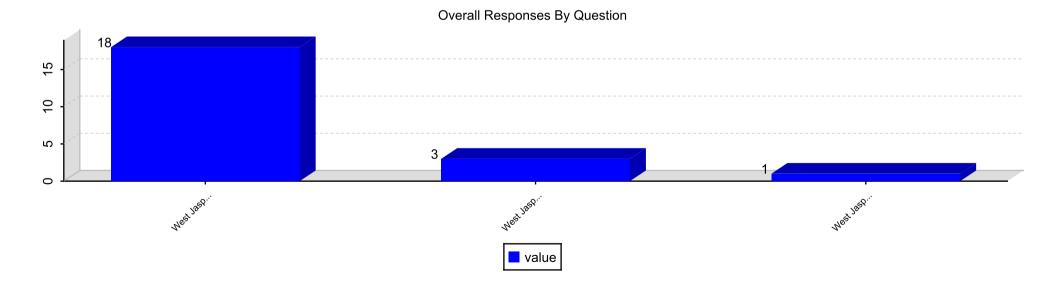
Section: Resources and Support Systems

Responses By Question

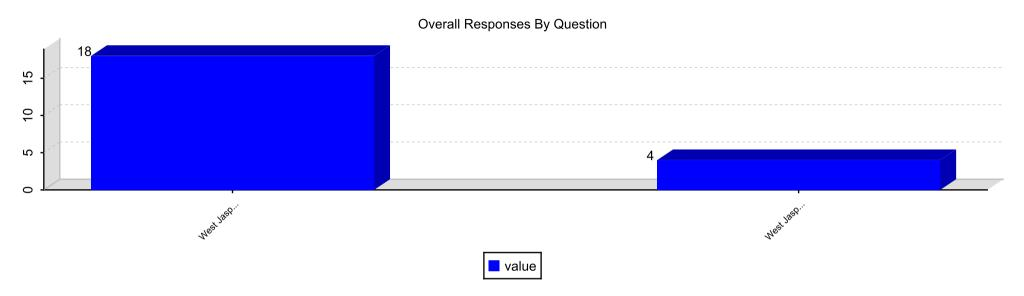
Question 36. Our school provides qualified staff members to support student learning.



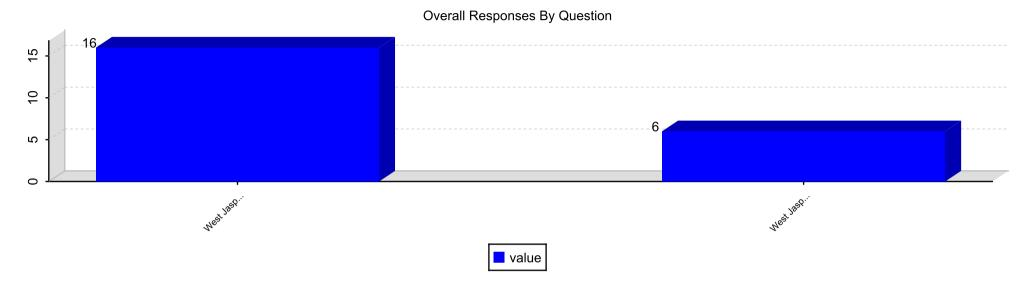
Question 37. Our school provides instructional time and resources to support our school's goals and priorities.



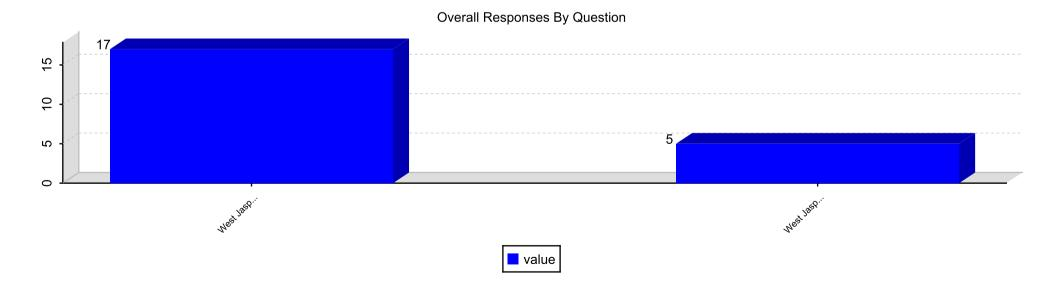
Question 38. Our school provides sufficient material resources to meet student needs.



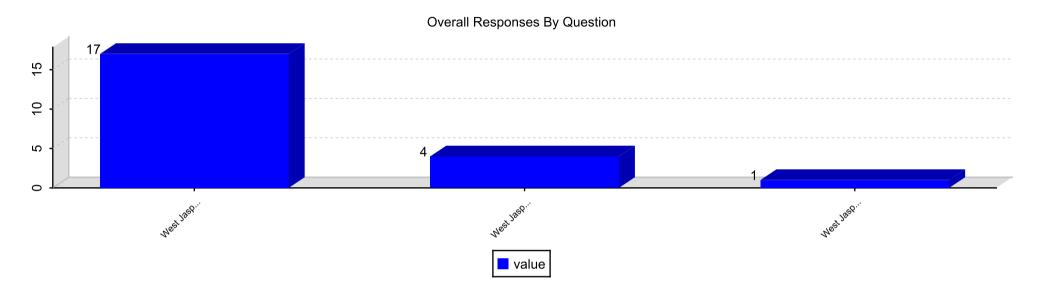
Question 39. Our school provides protected instructional time.



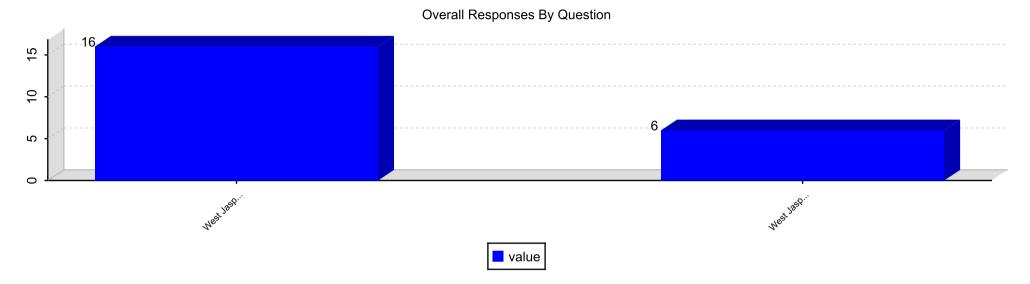
Question 40. Our school provides a variety of information resources to support student learning.



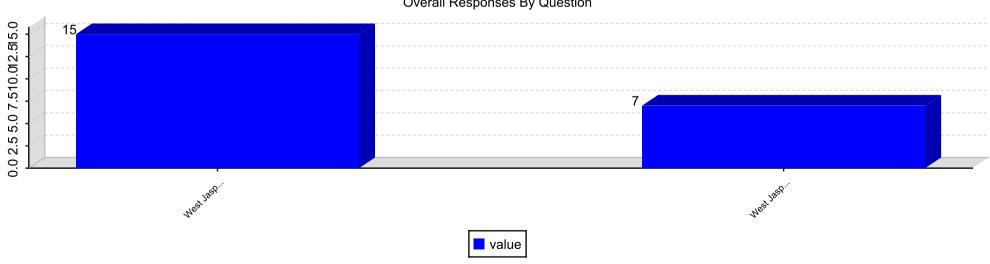
Question 41. Our school provides a plan for the acquisition and support of technology to support student learning.



Question 42. Our school provides a plan for the acquisition and support of technology to support the school's operational needs.

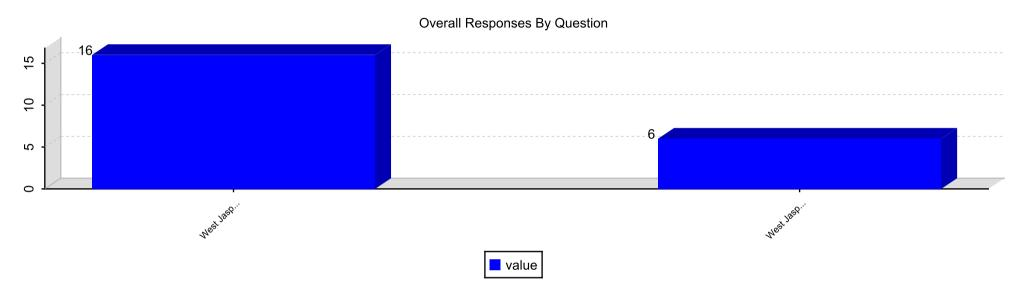


Question 43. Our school provides high quality student support services (e.g., counseling, referrals, educational, and career planning).




Overall Responses By Question

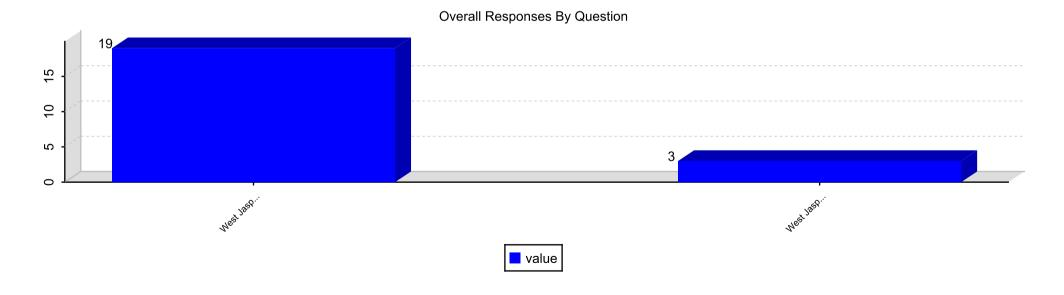
Question 44. Our school provides opportunities for students to participate in activities that interest them.



Question 45. Our school maintains facilities that support student learning.



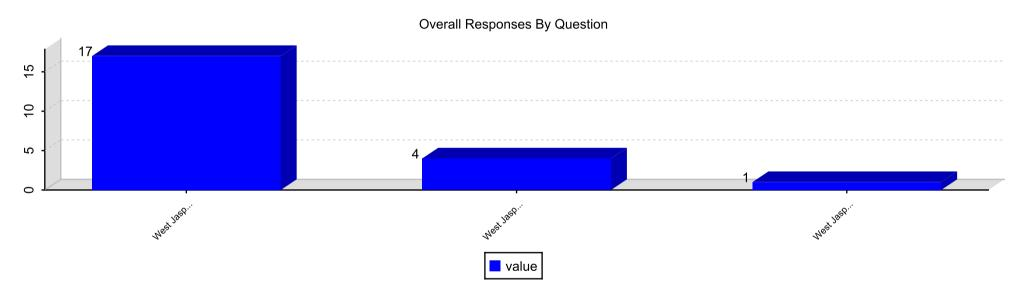
Question 46. Our school maintains facilities that contribute to a safe environment.



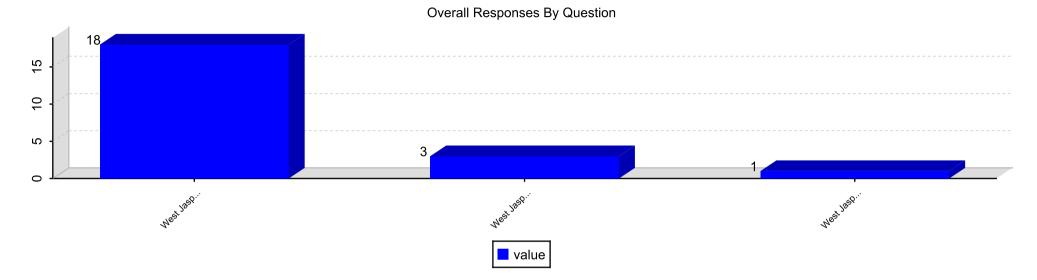
Section: Using Results for Continuous Improvement

Responses By Question

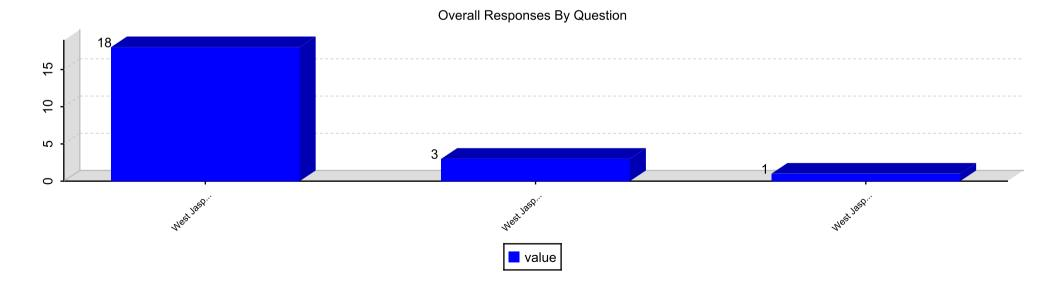
Question 47. Our school uses multiple assessment measures to determine student learning and school performance.



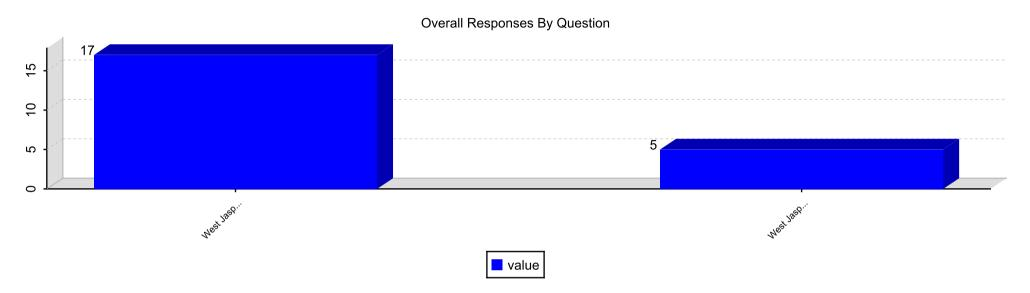
Question 48. Our school employs consistent assessment measures across classrooms and courses.



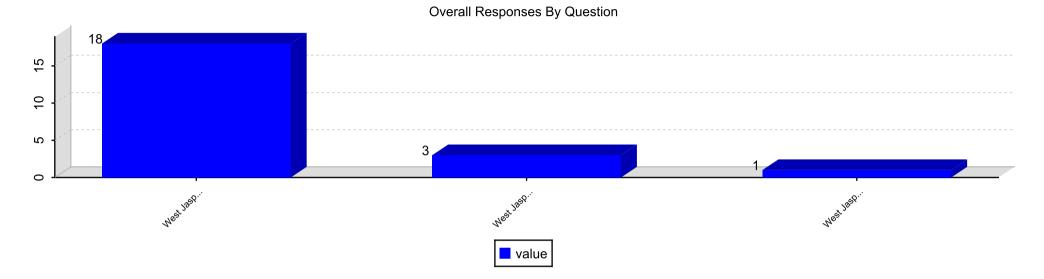
Question 49. Our school has a systematic process for collecting, analyzing, and using data.



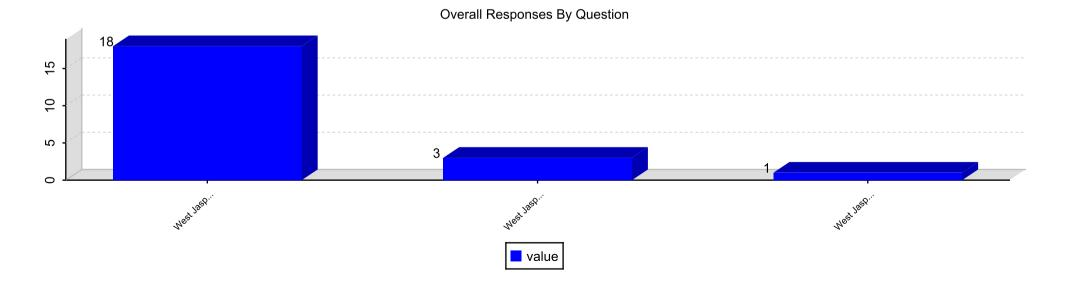
Question 50. Our school ensures all staff members are trained in the evaluation, interpretation, and use of data.



Question 51. Our school uses data to monitor student readiness and success at the next level.



Question 52. Our school leaders monitor data related to student achievement.



Question 53. Our school leaders monitor data related to school continuous improvement goals.

