
# Average Score Summary (All Selected Institutions)

The following represents the aggregated average by STANDARD for all institutions selected

## **Average Score Summary Charts**

## Student Survey (Elementary) for schools



## Average Score By Institution

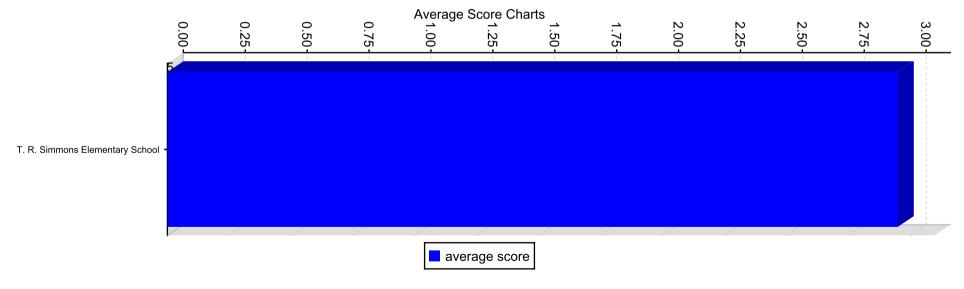
The following represents the aggregated average by STANDARD for all institutions selected

#### **Average Score By Institution Charts**

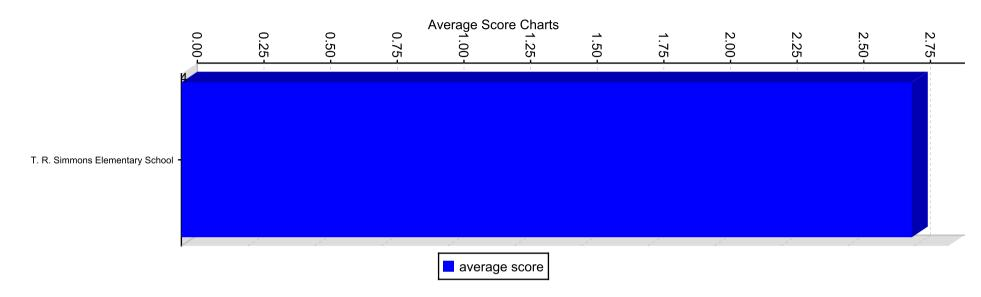
Student Survey (Elementary) for schools

## Average Score By Institution Charts Section

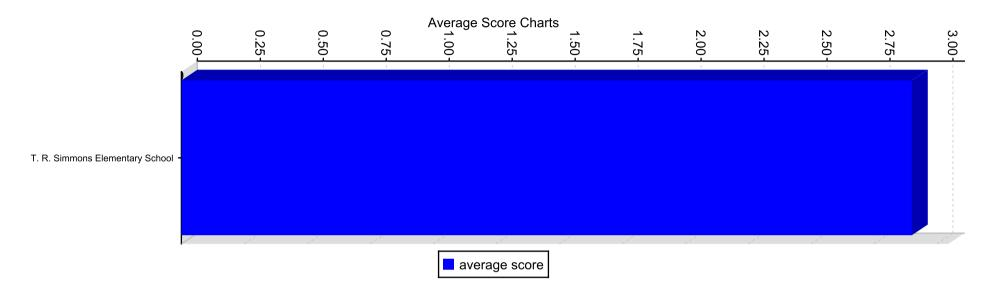
## STANDARD 1: Purpose and Direction



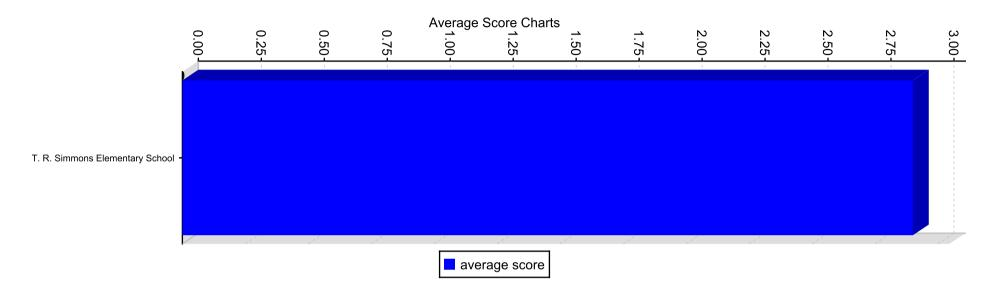
STANDARD 2: Governance and Leadership



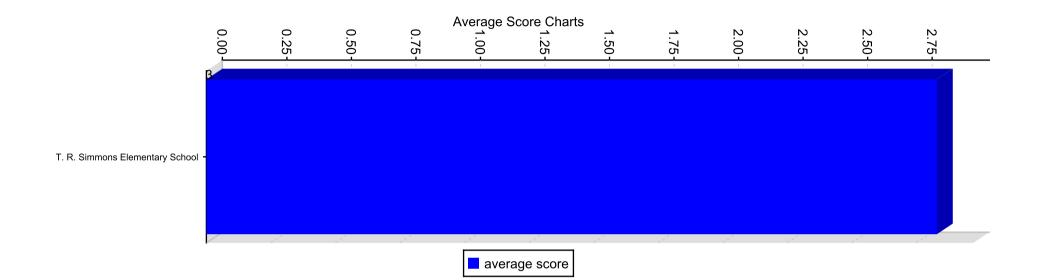
STANDARD 3: Teaching and Assessing for Learning



STANDARD 4: Resources and Support Systems



STANDARD 5: Using Results for Continuous Improvement



## Average Score Data

Institution Name	Parent Level	Level	Average Score
T. R. Simmons Elementary School		STANDARD 1	2.95
T. R. Simmons Elementary School		STANDARD 2	2.74
T. R. Simmons Elementary School		STANDARD 3	2.9
T. R. Simmons Elementary School		STANDARD 4	2.9
T. R. Simmons Elementary School		STANDARD 5	2.83

# **Overall Score**

The below score is the overall score achieved for the selected institutions:

# **Overall Score Value**

Institution Name	Overall Score	Response Count
T. R. Simmons Elementary School	2.87	3,240
All	2.87	3,240