

Survey Response Counts

Section: Purpose and Direction

			Strongl	ly Agree	Agree		Neutral		To	tal
Question / Institution			#	%	#	%	#	%	#	%
1. Our school's purpose	West Jasper Elementary	Average Score	47	82.46%	10	17.54%	0	0%	57	100%
statement is clearly focused on student	School	4.82	47	82.46%	10	17.54%	0	0%	57	100%
success.	To	Total			10	17.54%	0	0%	57	100%
. Our school's purpose	West Jasper Elementary	Average Score	32	56.14%	22	38.6%	3	5.26%	57	100%
statement is formally reviewed and revised	is formally School 4.51 32 56 14% 22 38 6%	3	5.26%	57	100%					
with involvement from parents.	To	tal	32	56.14%	22	38.6%	3	5.26%	57	100%
3. Our school has	West Jasper Elementary	Average Score	48	84.21%	9	15.79%	0	0%	57	100%
stablished goals and a lan for improving	School	4.84	48	84.21%	9	15.79%	0	0%	57	100%
student learning.	To	otal	48	84.21%	9	15.79%	0	0%	57	100%
	Total		127	74.27%	41	23.98%	3	1.75%	171	100%

Section: Governance and Leadership

	Question / Institution		Strongl	y Agree	Agree		Neutral		Disagree		Not Applicable		То	tal
Question / Institution			#	%	#	%	#	%	#	%	#	%	#	%
West Jasper Liementary		Average Score	31	55.36%	22	39.29%	1	1.79%	1	1.79%	1	1.79%	56	100%
overning body operates School seponsibly and unctions effectively. Our school's West Jas	School	4.43	31	55.36%	22	39.29%	1	1.79%	1	1.79%	1	1.79%	56	100%
	Total		31	55.36%	22	39.29%	1	1.79%	1	1.79%	1	1.79%	56	100%
5. Our school's	West Jasper Elementary	Average Score	33	58.93%	13	23.21%	8	14.29%	1	1.79%	1	1.79%	56	100%
governing body does not interfere with the	School	4.34	33	58.93%	13	23.21%	8	14.29%	1	1.79%	1	1.79%	56	100%
operation or leadership of our school.	То	otal	33	58.93%	13	23.21%	8	14.29%	1	1.79%	1	1.79%	56	100%



Occasion Destination			Strongl	y Agree	Agree		Neutral		Disagre	е	Not App	olicable	To	otal
Question / Institution			#	%	#	%	#	%	#	%	#	%	#	%
6. Our school has high	West Jasper Elementary	Average Score	47	83.93%	9	16.07%	0	0%	0	0%	0	0%	56	100%
expectations for	School	4.84	47	83.93%	9	16.07%	0	0%	0	0%	0	0%	6 56 6 56 6 56 6 56	100%
students in all classes.	To	tal	47	83.93%	9	16.07%	0	0%	0	0%	0	0%	# 56 56 56 56 56	100%
7. Our school shares	west Jasper Elementary		37	66.07%	16	28.57%	3	5.36%	0	0%	0	0%	56	100%
responsibility for student learning with its	School	4.61	37	66.07%	16	28.57%	3	5.36%	0	0%	0	0%	56	100%
stakeholders.	То	tal	37	66.07%	16	28.57%	3	5.36%	0	0%	0	0%	# 56 56 56 56 56 56 56 56 56 56	100%
8. Our school	West Jasper Elementary	Average Score	43	76.79%	12	21.43%	1	1.79%	0	0%	0	0%	56	100%
communicates effectively about the	School	4.75	43	76.79%	12	21.43%	1	1.79%	0	0%	0	0%	56	100%
school's goals and activities.	То	tal	43	76.79%	12	21.43%	1	1.79%	0	0%	0	0%	56	100%
9. Our school provides	West Jasper Elementary	Average Score	39	69.64%	13	23.21%	4	7.14%	0	0%	0	0%	56	100%
opportunities for stakeholders to be	7 67	4.62	39	69.64%	13	23.21%	4	7.14%	0	0%	0	0%	56	100%
involved in the school.	To	tal	39	69.64%	13	23.21%	4	7.14%	0	0%	0	0%	56	100%
	Total			68.45%	85	25.3%	17	5.06%	2	0.6%	2	0.6%	336	100%

Section: Teaching and Assessing for Learning

One of the Albert to the			Strongly	y Agree	Agree		Neutral		Disagre	е	Strongly		То	tal
Question / Institution			#	%	#	%	#	%	#	%	Disagree)	#	%
]	, ,		,-					#	%		, ,
10. All of my child's	eachers provide an quitable curriculum that leets his/her learning		46	82.14%	8	14.29%	0	0%	2	3.57%	0	0%	56	100%
teachers provide an equitable curriculum that			46	82.14%	8	14.29%	0	0%	2	3.57%	0	0%	56	100%
meets his/her learning needs.			46	82.14%	8	14.29%	0	0%	2	3.57%	0	0%	56	100%
11. All of my child's	West Jasper Elementary	Average Score	43	76.79%	12	21.43%	0	0%	1	1.79%	0	0%	56	100%
teachers give work that	School	4.73	43	76.79%	12	21.43%	0	0%	1	1.79%	0	0%	56	100%
challenges my child.	To	tal	43	76.79%	12	21.43%	0	0%	1	1.79%	0	0%	56	100%
12. All of my child's	West Jasper Elementary	Average Score	47	83.93%	7	12.5%	2	3.57%	0	0%	0	0%	56	100%
teachers use a variety of teaching strategies and	Jochool	4.8	47	83.93%	7	12.5%	2	3.57%	0	0%	0	0%	56	100%
learning activities.	То	tal	47	83.93%	7	12.5%	2	3.57%	0	0%	0	0%	56	100%



Question / Institution				y Agree	Agree		Neutral		Disagre		Strongl Disagre			
			#	%	#	%	#	%	#	%	#	%	56 56 56 56 56 56 56 56 56 56 56 56 56 5	%
13. All of my child's	West Jasper Elementary	Average Score	43	76.79%	10	17.86%	3	5.36%	0	0%	0	0%	56	100%
teachers meet his/her learning needs by	School	4.71	43	76.79%	10	17.86%	3	5.36%	0	0%	0	0%	56	100%
individualizing instruction.	То	tal	43	76.79%	10	17.86%	3	5.36%	0	0%	0	0%	56	100%
14. All of my child's	West Jasper Elementary	Average Score	46	82.14%	8	14.29%	1	1.79%	1	1.79%	0	0%	56	100%
teachers work as a team	School	4.77	46	82.14%	8	14.29%	1	1.79%	1	1.79%	0	0%	56	100%
to help my child learn.	To	tal	46	82.14%	8	14.29%	1	1.79%	1	1.79%	0	0%	56	100%
15. All of my child's	West Jasper Elementary	Average Score	45	80.36%	10	17.86%	0	0%	1	1.79%	0	0%	56	100%
teachers help me to understand my child's	School	4.77	45	80.36%	10	17.86%	0	0%	1	1.79%	0	0%	56	100%
progress.	To	tal	45	80.36%	10	17.86%	0	0%	1	1.79%	0	0%	56	100%
16. All of my child's	West Jasper Elementary	Average Score	44	78.57%	10	17.86%	0	0%	2	3.57%	0	0%	56	100%
teachers keep me informed regularly of	School	4.71	44	78.57%	10	17.86%	0	0%	2	3.57%	0	0%	56	100%
how my child is being graded.	То	tal	44	78.57%	10	17.86%	0	0%	2	3.57%	0	0%	56	100%
raded. 7. All of my child's	West Jasper Elementary	Average Score	48	85.71%	8	14.29%	0	0%	0	0%	0	0%	56	100%
teachers report on my child's progress in easy	School	4.86	48	85.71%	8	14.29%	0	0%	0	0%	0	0%	56	100%
to understand language.	То	tal	48	85.71%	8	14.29%	0	0%	0	0%	0	0%	56	100%
18. My child sees a	West Jasper Elementary	Average Score	38	67.86%	14	25%	3	5.36%	0	0%	1	1.79%	56	100%
relationship between what is being taught and	School	4.57	38	67.86%	14	25%	3	5.36%	0	0%	1	1.79%	56	100%
his/her everyday life.	То	tal	38	67.86%	14	25%	3	5.36%	0	0%	1	1.79%	56	100%
19. My child knows the	West Jasper Elementary	Average Score	45	80.36%	11	19.64%	0	0%	0	0%	0	0%	56	100%
expectations for learning	School	4.8	45	80.36%	11	19.64%	0	0%	0	0%	0	0%	56	100%
in all classes.	To	tal	45	80.36%	11	19.64%	0	0%	0	0%	0	0%	56	100%
20. My child has at least	West Jasper Elementary	Average Score	42	75%	11	19.64%	3	5.36%	0	0%	0	0%	56	100%
one adult advocate in	School	4.7	42	75%	11	19.64%	3	5.36%	0	0%	0	0%	56	100%
the school.	То	tal	42	75%	11	19.64%	3	5.36%	0	0%	0	0%	56	100%
1. My child is given	West Jasper Elementary	Average Score	39	69.64%	16	28.57%	0	0%	1	1.79%	0	0%	56	100%
multiple assessments to measure his/her	School	4.66	39	69.64%	16	28.57%	0	0%	1	1.79%	0	0%	56	100%
understanding of what was taught.	То	tal	39	69.64%	16	28.57%	0	0%	1	1.79%	0	0%	56	100%



	uestion / Institution		Strongl	y Agree	Agree		Neutral		Disagree		Strongly		To	otal
Question / Institution			#	%	#	%	#	%	#	%	Disagre		#	%
											. #	%		
22. My child has up-to-	West Jasper Elementary	Average Score	40	71.43%	15	26.79%	1	1.79%	0	0%	0	0%	56	100%
late computers and other technology to	School	hool 4.7		71.43%	15	26.79%	1	1.79%	0	0%	0	0%	56	100%
learn.	To	otal	40	71.43%	15	26.79%	1	1.79%	0	0%	0	0%	56	100%
23. My child has access	West Jasper Elementary	Average Score	40	71.43%	12	21.43%	3	5.36%	0	0%	1	1.79%	56	100%
to support services based on his/her	School	4.61	40	71.43%	12	21.43%	3	5.36%	0	0%	1	1.79%	56	100%
identified needs.	To	otal	40	71.43%	12	21.43%	3	5.36%	0	0%	1	1.79%	56	100%
	Total		606	77.3%	152	19.39%	16	2.04%	8	1.02%	2	0.26%	784	100%

Section: Resources and Support Systems

Question / Institution			Strongl	y Agree	Agree		Neutral		Disagre	е	Strongl	٠ ١	To	tal
Question / montation			#	%	#	%	#	%	#	%	Disagre #	%	#	%
24. Our school provides	W	Average Score	47	83.93%	8	14.29%	1	1.79%	0	0%	0	0%	56	100%
qualified staff members	West Jasper Elementary School	4.82	47	83.93%	8	14.29%	1	1.79%	0	0%	0	0%	56	100%
to support student learning.	То	tal	47	83.93%	8	14.29%	1	1.79%	0	0%	0	0%	56 56 56 56 56 56 56 56 56 56	100%
25. Our school provides	· West Jasper Liententar		39	69.64%	16	28.57%	0	0%	0	0%	1	1.79%	56	100%
earning. 25. Our school provides an adequate supply of earning resources that are current and in good condition.	School	39	69.64%	16	28.57%	0	0%	0	0%	1	1.79%	56	100%	
are current and in good condition.	То	otal	39	69.64%	16	28.57%	0	0%	0	0%	1	1.79%	56	100%
26. Our school provides	West Jasper Elementary	Average Score	46	82.14%	9	16.07%	1	1.79%	0	0%	0	0%	56	100%
a safe learning	School	4.8	46	82.14%	9	16.07%	1	1.79%	0	0%	0	0%	56	100%
environment.	To	tal	46	82.14%	9	16.07%	1	1.79%	0	0%	0	0%	56	100%
27. Our school provides	West Jasper Elementary	Average Score	43	76.79%	12	21.43%	1	1.79%	0	0%	0	0%	56	100%
.4	School	4.75	43	76.79%	12	21.43%	1	1.79%	0	0%	0	0%	56	100%
resources to support their learning.	Тс	tal	43	76.79%	12	21.43%	1	1.79%	0	0%	0	0%	56	100%



Question / Institution			Strongl	y Agree	Agree		Neutral		Disagre	е	Strongly		To	otal
Question / institution			#	%	#	%	#	%	#	%	Disagre		#	%
		Γ	_								#	%	# 56 56 56 56 56 56 56 56 56 56 56 56	
28. Our school provides	West Jasper Elementary	Average Score	41	73.21%	12	21.43%	2	3.57%	1	1.79%	0	0%	56	100%
excellent support services (e.g.,	School	4.66	41	73.21%	12	21.43%	2	3.57%	1	1.79%	0	0%	56	100%
counseling, and/or career planning).	То	otal	41	73.21%	12	21.43%	2	3.57%	1	1.79%	0	0%	56	100%
29. Our school provides	West Jasper Elementary	Average Score	40	71.43%	13	23.21%	3	5.36%	0	0%	0	0%	56	100%
opportunities for students to participate in	School	4.66	40	71.43%	13	23.21%	3	5.36%	0	0%	0	0%	56	100%
activities that interest them.	То	otal	40	71.43%	13	23.21%	3	5.36%	0	0%	0	0%	56	100%
30. Our school ensures	West Jasper Elementary	Average Score	44	78.57%	10	17.86%	0	0%	2	3.57%	0	0%	56	100%
that the facilities support	School	4.71	44	78.57%	10	17.86%	0	0%	2	3.57%	0	0%	56	100%
student learning.	To	otal	44	78.57%	10	17.86%	0	0%	2	3.57%	0	0%	56	100%
31. Our school ensures	West Jasper Elementary	Average Score	40	71.43%	14	25%	1	1.79%	1	1.79%	0	0%	56	100%
the effective use of	School	4.66	40	71.43%	14	25%	1	1.79%	1	1.79%	0	0%	56	100%
financial resources.	To	otal	40	71.43%	14	25%	1	1.79%	1	1.79%	0	0%	56	100%
32. Our school ensures	West Jasper Elementary	Average Score	41	73.21%	12	21.43%	2	3.57%	1	1.79%	0	0%	56	100%
that instructional time is protected and	School	4.66	41	73.21%	12	21.43%	2	3.57%	1	1.79%	0	0%	56	100%
interruptions are minimized.	To	otal	41	73.21%	12	21.43%	2	3.57%	1	1.79%	0	0%	56	100%
	Total			75.6%	106	21.03%	11	2.18%	5	0.99%	1	0.2%	504	100%

Section: Using Results for Continuous Improvement

One of the official and	Question / Institution			Strongly Agree		Agree		Neutral		Disagree		otal
Question / Institution				%	#	%	#	%	#	%	#	%
	West Jasper Elementary	Average Score	42	75%	13	23.21%	1	1.79%	0	0%	56	100%
that all staff members monitor and report the	School	4.73	42	75%	13	23.21%	1	1.79%	0	0%	56	100%
achievement of school goals.		42	75%	13	23.21%	1	1.79%	0	0%	56	100%	





Occasion Headleston	estion / Institution			97 9			Neutral		Disagre	Э	To	otal
Question / Institution			#	%	#	%	#	%	#	%	#	%
34. My child is prepared	My child is prepared West Jasper Elementary Average Score			64.29%	19	33.93%	1	1.79%	0	0%	56	100%
for success in the next	School	4.62	36	64.29%	19	33.93%	1	1.79%	0	0%	56	100%
school year.	To	# % # % # % # % # % # % # Average Score 36 64.29% 19 33.93% 1 1.79% 0 0% 56 4.62 36 64.29% 19 33.93% 1 1.79% 0 0% 56 otal 36 64.29% 19 33.93% 1 1.79% 0 0% 56 Average Score 42 75% 13 23.21% 0 0% 1 1.79% 56 otal 4.71 42 75% 13 23.21% 0 0% 1 1.79% 56 otal 42 75% 13 23.21% 0 0% 1 1.79% 56	56	100%								
35. My child has	West Jasper Elementary	Average Score	42	75%	13	23.21%	0	0%	1	1.79%	56	100%
administrators and teachers that monitor	School	4.71	42	75%	13	23.21%	0	0%	1	1.79%	56	100%
and inform me of his/her earning progress.		otal	42	75%	13	23.21%	0	0%	1	1.79%	56	100%
	Total		120	71.43%	45	26.79%	2	1.19%	1	0.6%	168	100%

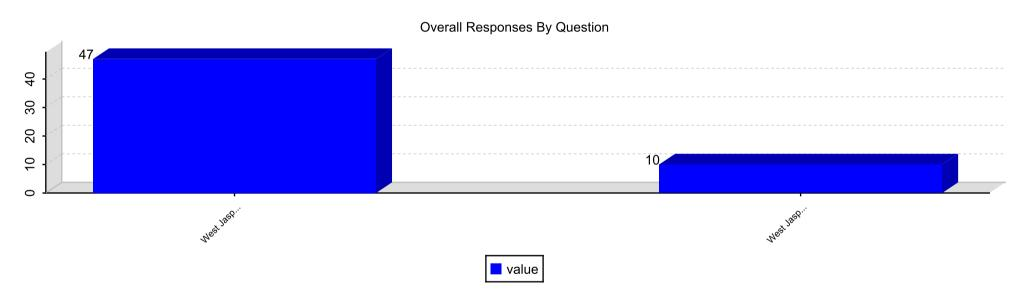


Responses By Section and Question

Section: Purpose and Direction

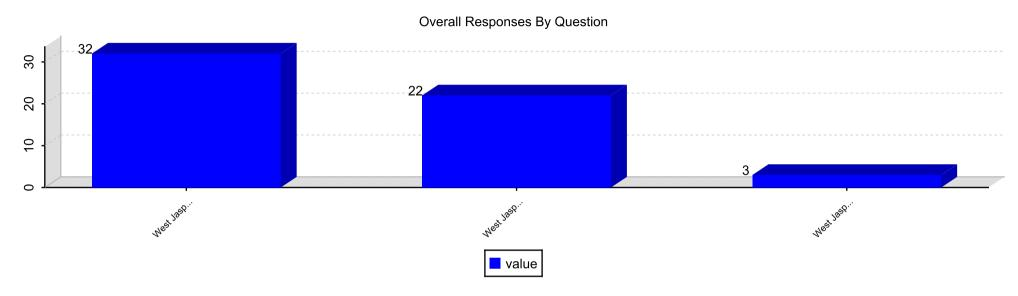
Responses By Question

Question 1. Our school's purpose statement is clearly focused on student success.

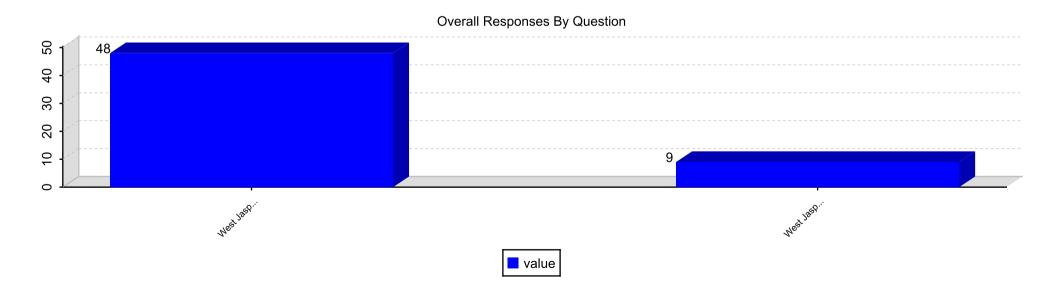


Question 2. Our school's purpose statement is formally reviewed and revised with involvement from parents.





Question 3. Our school has established goals and a plan for improving student learning.

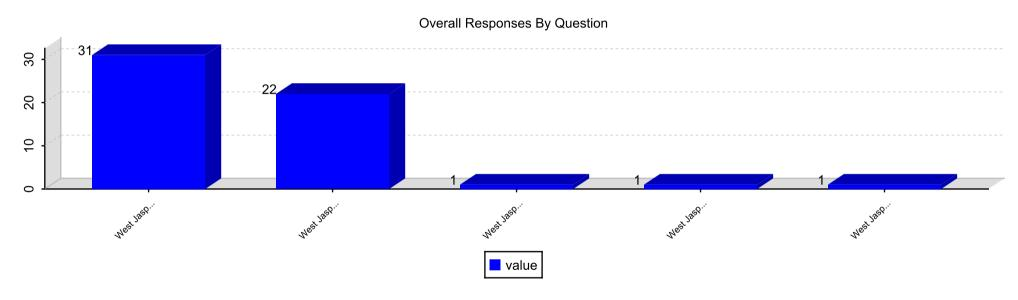




Section: Governance and Leadership

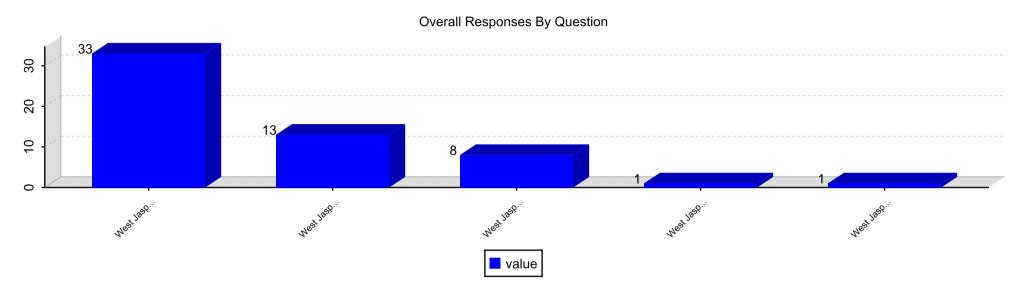
Responses By Question

Question 4. Our school's governing body operates responsibly and functions effectively.

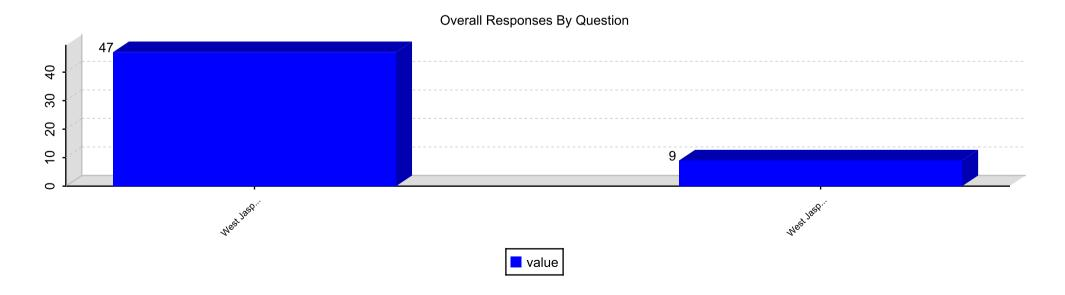


Question 5. Our school's governing body does not interfere with the operation or leadership of our school.

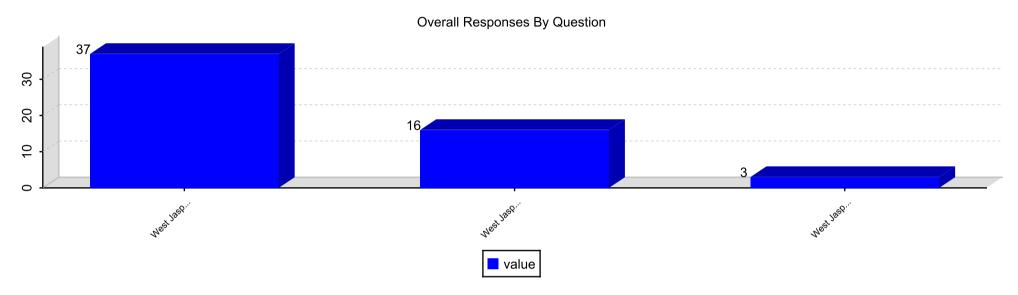




Question 6. Our school has high expectations for students in all classes.

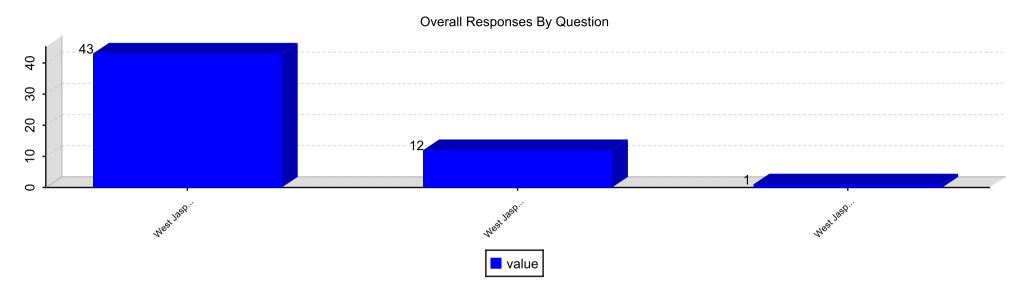


Question 7. Our school shares responsibility for student learning with its stakeholders.

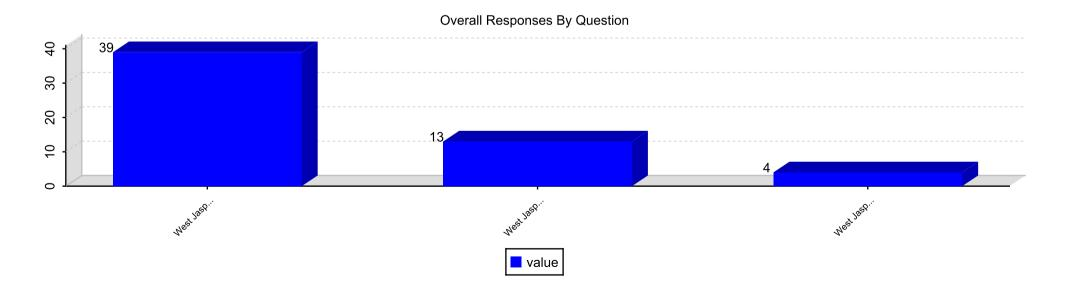


Question 8. Our school communicates effectively about the school's goals and activities.





Question 9. Our school provides opportunities for stakeholders to be involved in the school.

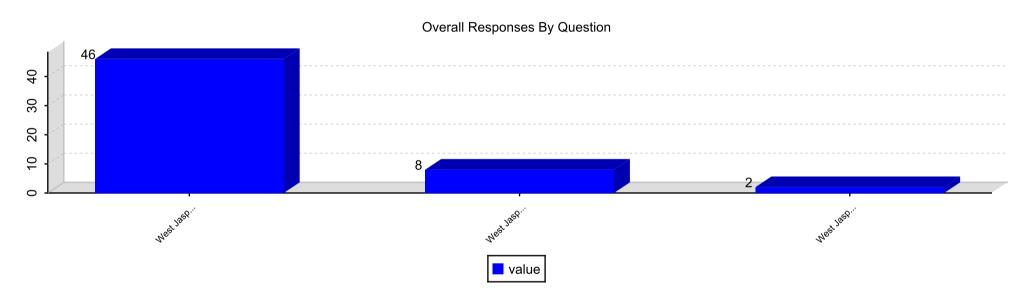




Section: Teaching and Assessing for Learning

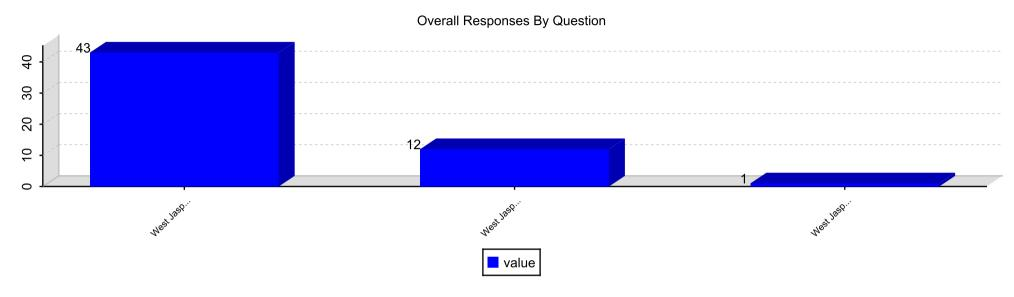
Responses By Question

Question 10. All of my child's teachers provide an equitable curriculum that meets his/her learning needs.

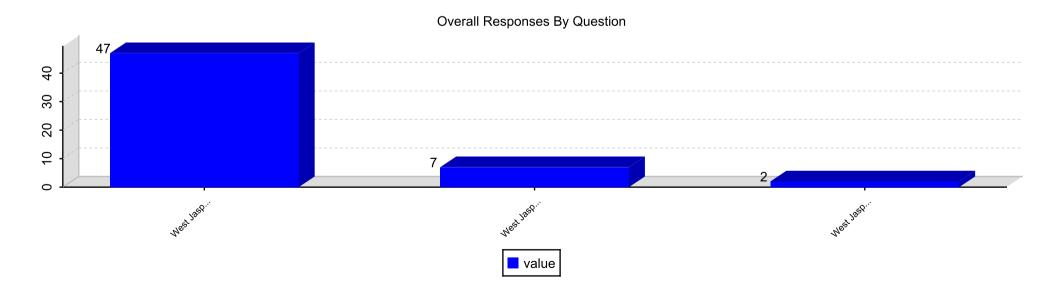


Question 11. All of my child's teachers give work that challenges my child.

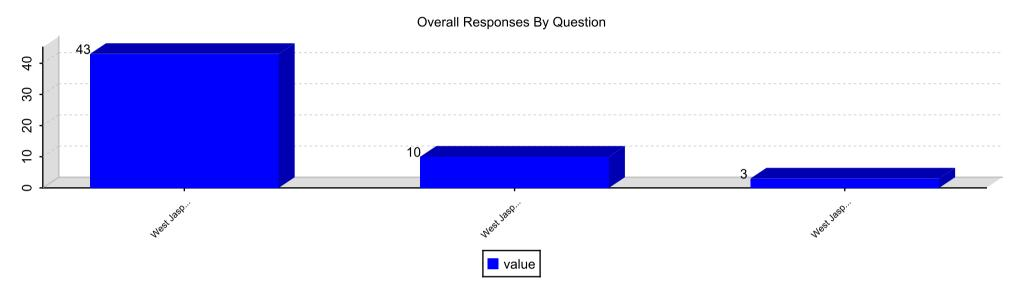




Question 12. All of my child's teachers use a variety of teaching strategies and learning activities.

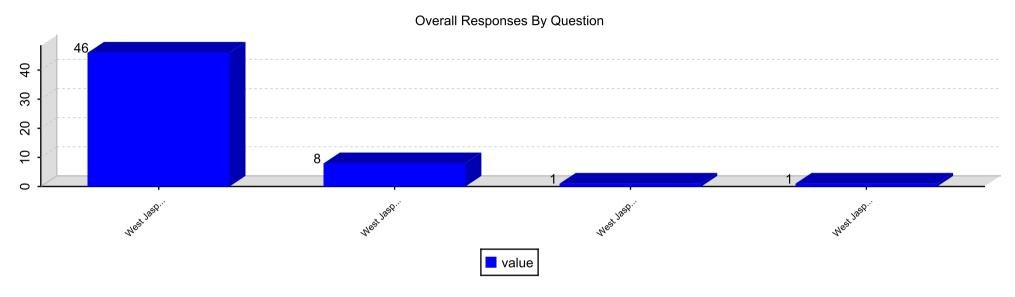


Question 13. All of my child's teachers meet his/her learning needs by individualizing instruction.

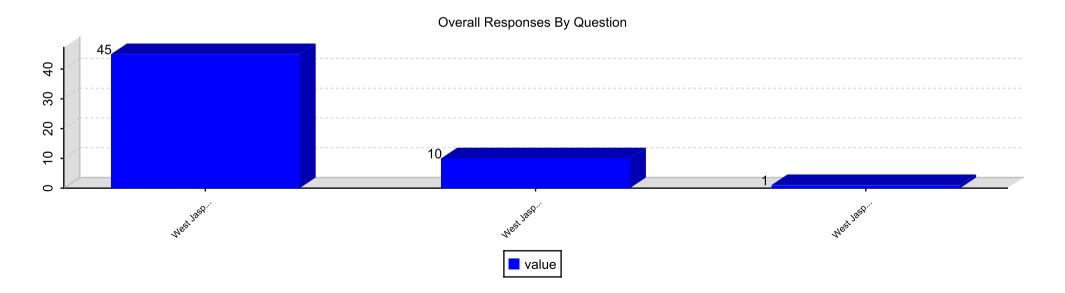


Question 14. All of my child's teachers work as a team to help my child learn.

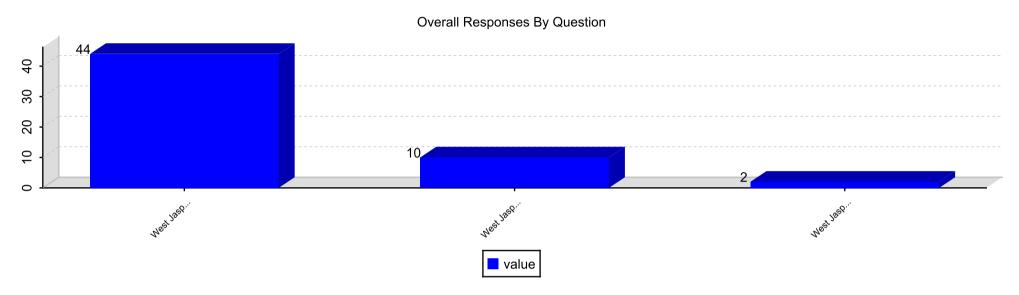




Question 15. All of my child's teachers help me to understand my child's progress.

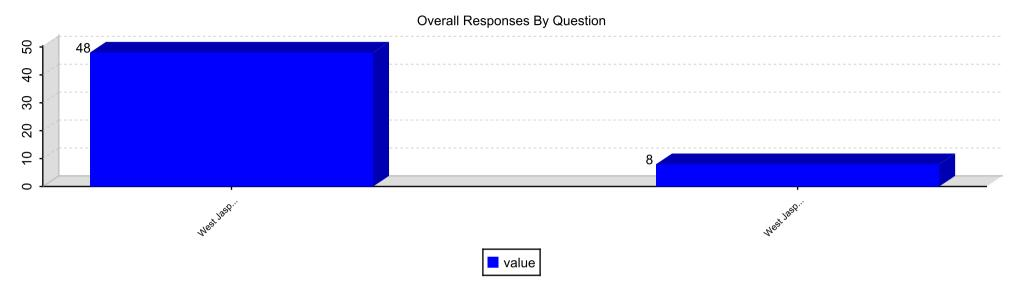


Question 16. All of my child's teachers keep me informed regularly of how my child is being graded.

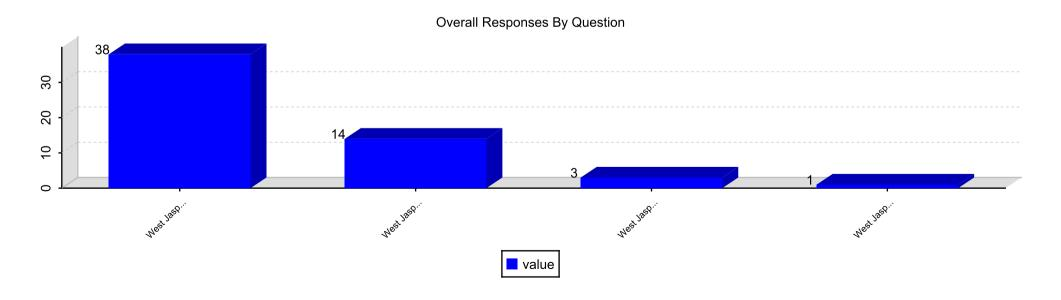


Question 17. All of my child's teachers report on my child's progress in easy to understand language.

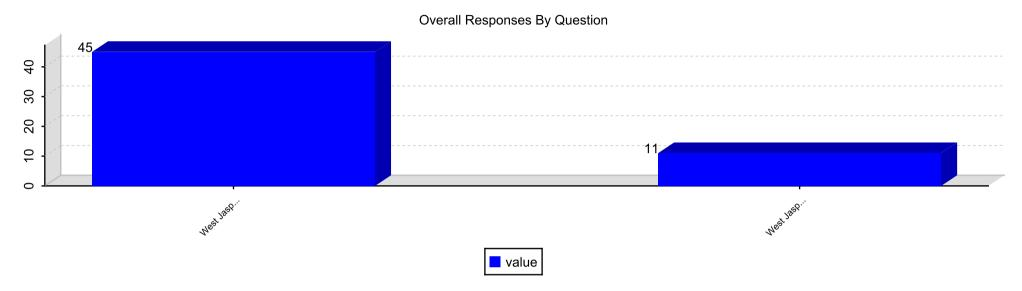




Question 18. My child sees a relationship between what is being taught and his/her everyday life.

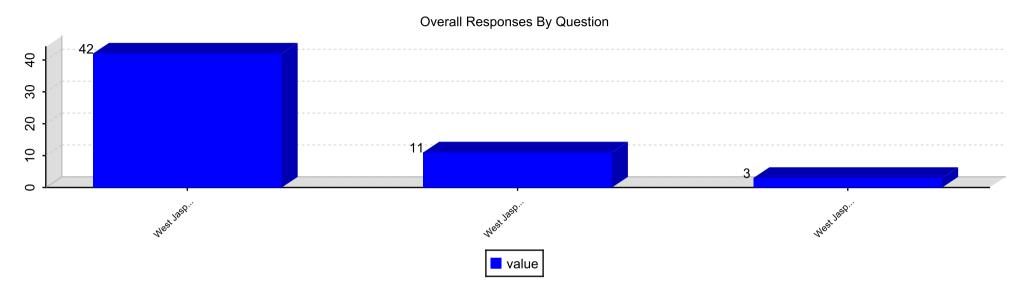


Question 19. My child knows the expectations for learning in all classes.

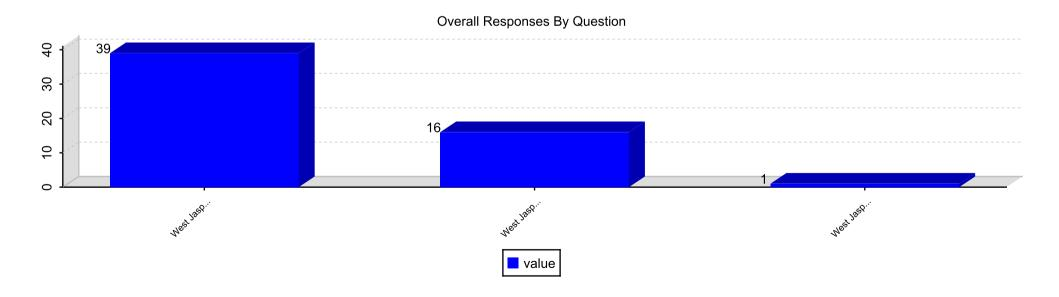


Question 20. My child has at least one adult advocate in the school.

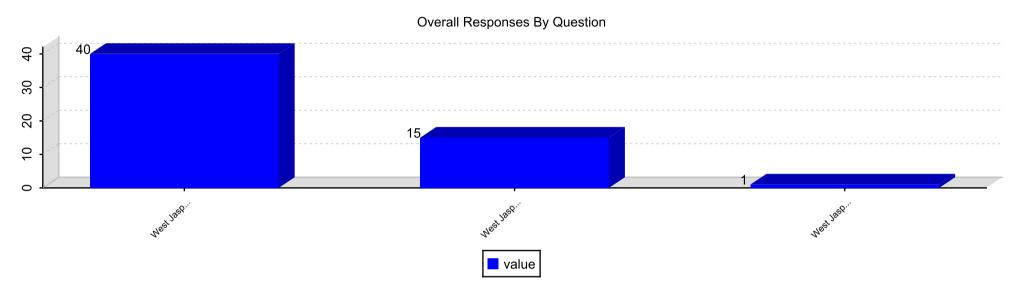




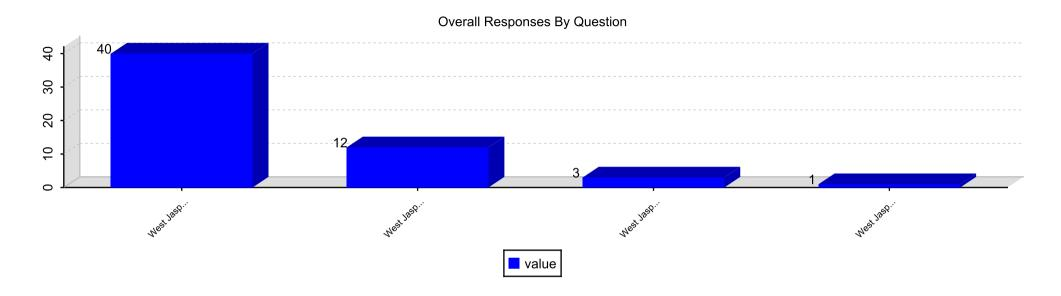
Question 21. My child is given multiple assessments to measure his/her understanding of what was taught.



Question 22. My child has up-to-date computers and other technology to learn.



Question 23. My child has access to support services based on his/her identified needs.

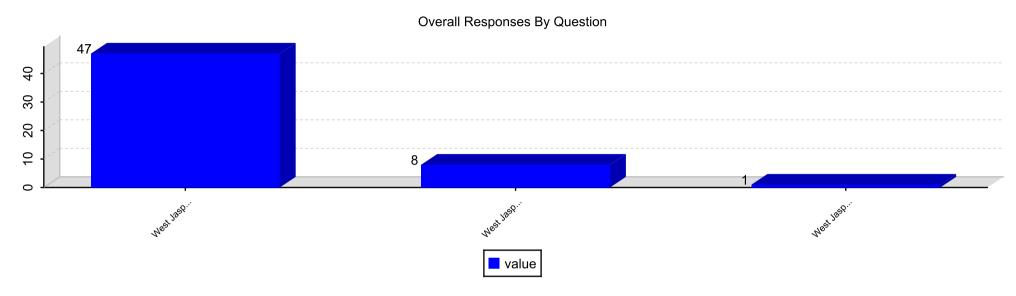


Section: Resources and Support Systems

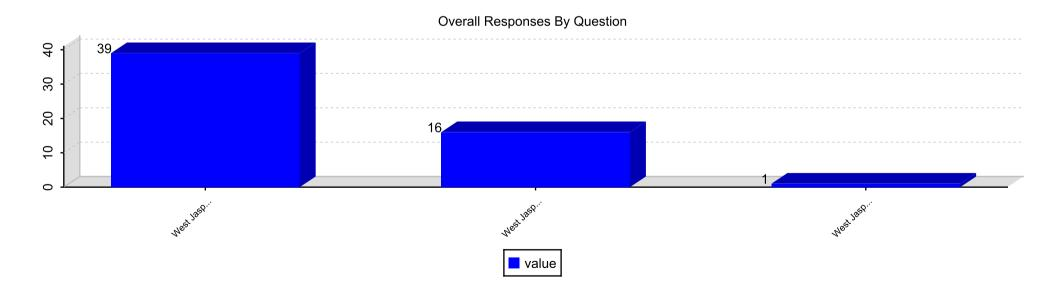
Responses By Question

Question 24. Our school provides qualified staff members to support student learning.

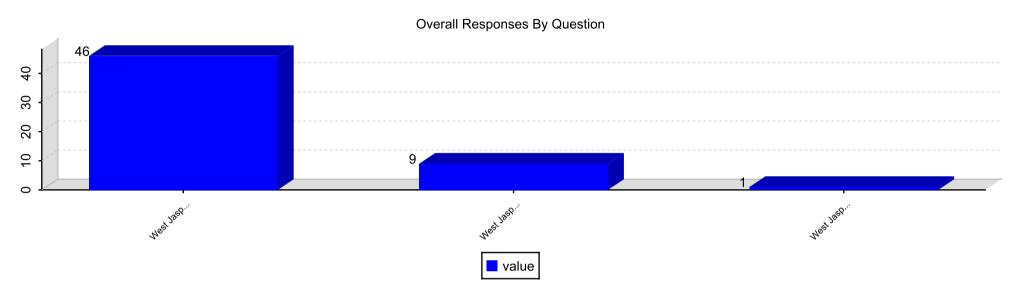




Question 25. Our school provides an adequate supply of learning resources that are current and in good condition.

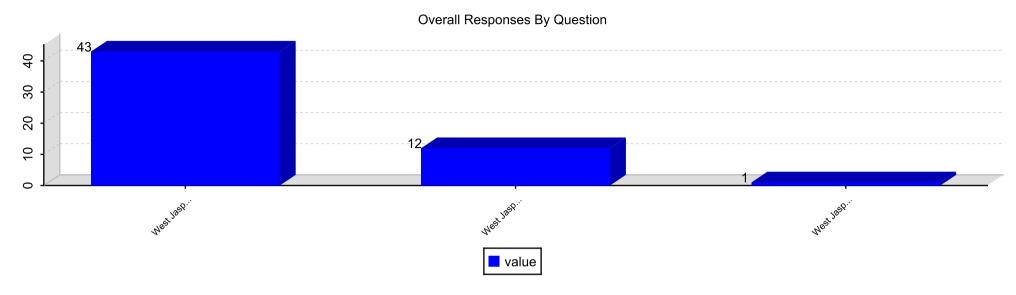


Question 26. Our school provides a safe learning environment.

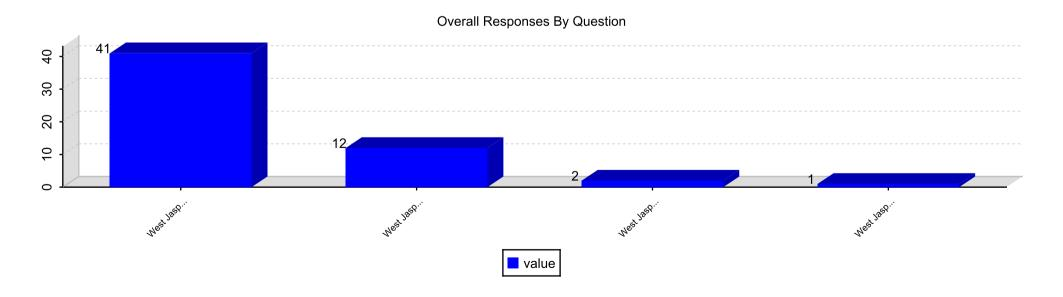


Question 27. Our school provides students with access to a variety of information resources to support their learning.

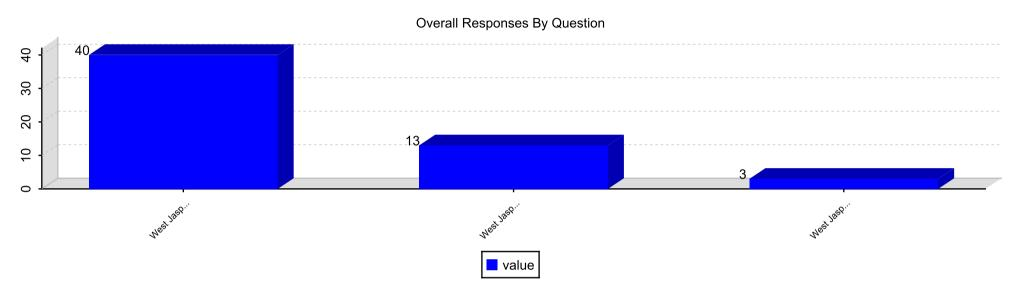




Question 28. Our school provides excellent support services (e.g., counseling, and/or career planning).

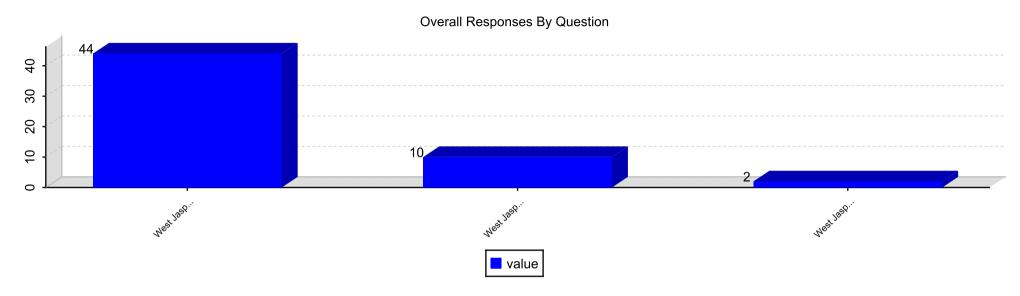


Question 29. Our school provides opportunities for students to participate in activities that interest them.

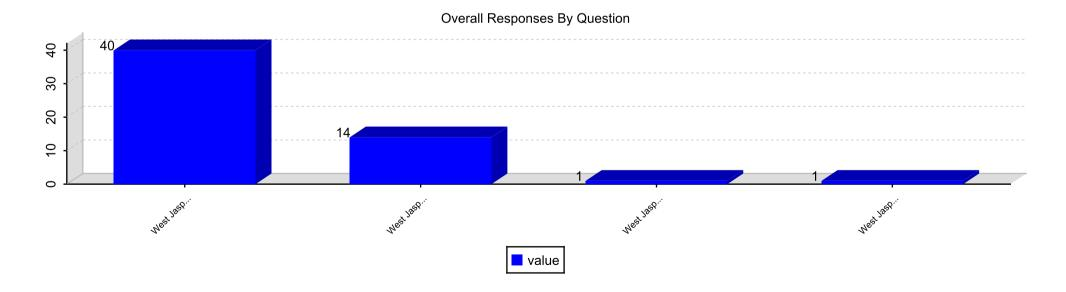


Question 30. Our school ensures that the facilities support student learning.

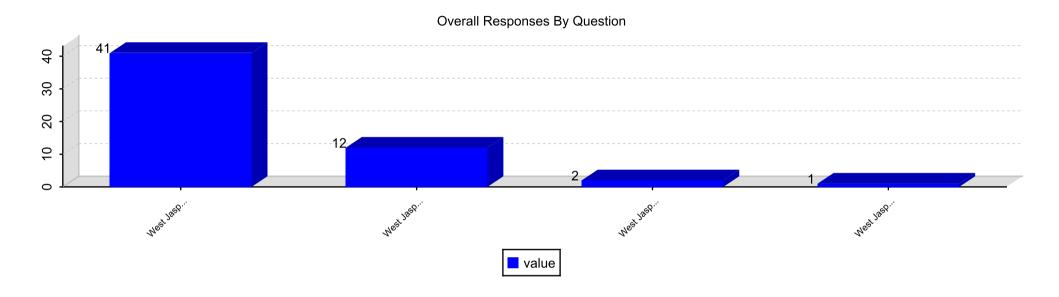




Question 31. Our school ensures the effective use of financial resources.



Question 32. Our school ensures that instructional time is protected and interruptions are minimized.

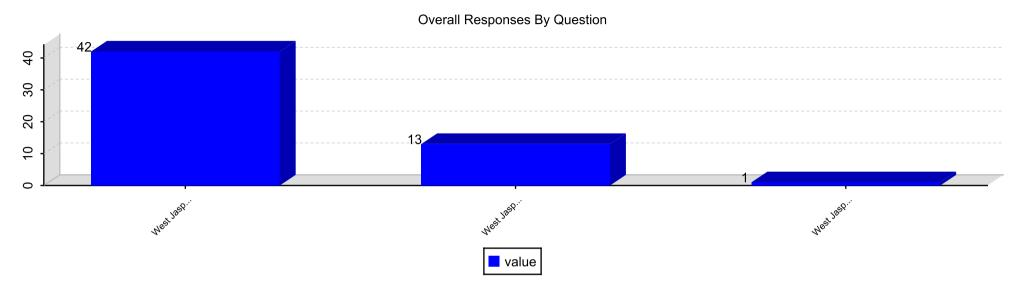


Section: Using Results for Continuous Improvement

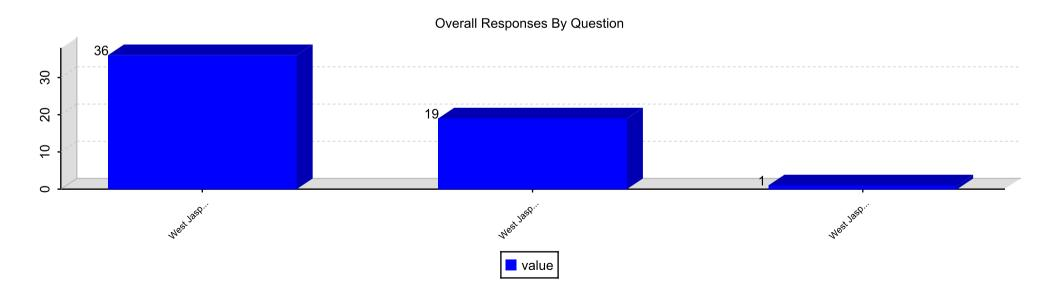
Responses By Question

Question 33. Our school ensures that all staff members monitor and report the achievement of school goals.





Question 34. My child is prepared for success in the next school year.



Question 35. My child has administrators and teachers that monitor and inform me of his/her learning progress.

